

# **High Pressure HYPRO**° Diaphragm Pumps

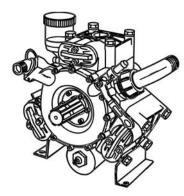
Form L-1383 12/11, Rev. B

# Installation, Operation, Repair and Parts Manual

## **Description**

Hypro high pressure diaphragm pumps are recommended for spraying of herbicides, pesticides, liquid fertilizers and many other hard to handle fluids. Low-cost maintenance and almost wear-free operation make these pumps ideal for a wide variety of spraying jobs. Pressure and output

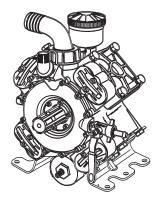
are designed for optimum performance of medium to large-sized sprayers. Hypro high pressure diaphragm pumps are supplied with single or double-splined thrushafts. Pumps include pulsation dampeners.



Model 9910-D813 **Model 9910-D813GRGI** 

Max Flow: 21.4 gpm Max Pressure: 725 psi Max Speed: 550 rpm

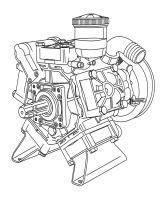
3 diaphragms



## Model 9910-D1064 Model 9910-D1064GRGI

Max Flow: 27.9 gpm Max Pressure: 725 psi Max Speed: 550 rpm

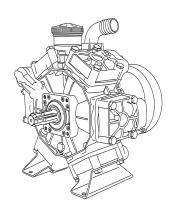
4 diaphragms



Model 9910-D1265

Max Flow: 33.3 gpm Max Pressure: 725 psi Max Speed: 550 rpm

5 diaphragms



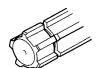
#### Model 9910-D1516

Max Flow: 40 gpm Max Pressure: 725 psi Max Speed: 550 rpm

6 diaphragms

### **Drive Options**

Order the appropriate shaft adapter kit or gear reduction unit for the drive option requirements. Refer to the chart below for proper selection. For proper installation of the gear reducer, refer to the installation instructions.











Pump	1-3/8" Male		1 3/8" Female Shaft		Hydraulic
Model	Splined PTO Shaft	1" Solid Shaft W/Keyway	w/ Torque Arm Brack for PTO Drive	et Units for Gas Engine Drive	Motor Mounting Flange Klt
		<del> </del>			
9910-D813	9910-KIT2200	9910-KIT2203	9910-KIT2204	9910-KIT1642 for 8-18 hp	9910-KIT5312
9910-D1064	9910-KIT2200	9910-KIT2203	9910-KIT2204	9910-KIT1642 for 8-18 hp	9910-KIT5312
9910-D1265	9910-KIT2200	9910-KIT2203	9910-KIT2204	9910-KIT1642 for 8-18 hp	9910-KIT5312
9910-D1516	N/A	N/A	N/A	N/A	N/A

### **Control Units**

Control units are available for easy flow and pressure control of your sprayer system. These units include a pressure relief valve to control pressure, an oil-filled pressure gauge to monitor pressure, and outlet ball valves to control flow. Control Unit 9910-GS50GI can be remote mounted with Kit No. 9910-KIT1742. No additional kit is required for remote mounting Control Unit 9910-VDR50. Refer to the adjoining chart to select the proper control unit for your pump.

CONTROL UNIT MODEL	MAX GPM	MAX PSI	PUMP MODEL
9910-GS50GI	48	725	ALL MODELS
9910-VDR50	35	725	-D813, -D1064, and -D1265

## **General Safety Information**

- Use of a pressure relief device on the discharge side of pump is required to prevent damage from pressure build up if the discharge is closed or blocked while the power source is still running.
- 2. WARNING: DO NOT pump flammable or explosive fluids such as gasoline, fuel oil, kerosene, etc. DO NOT use in explosive atmospheres. The pump should be used only with liquids that are compatible with the pump component materials. DO NOT pump asphalt, asphalt sealer, roofing compounds, concrete sealers or any two-step curing products. Personal injury may result, and the warranty will be void. If there are any questions, call the Hypro Applications toll-free number: 800-445-8360.
- 3. Do not operate the pump above the recommended rpm.
- 4. Do not pump at pressures higher than the maximum recommended pressures for the pump (see Specifications).
- 5. Operate the pump between temperature ranges of 45° to 140° F.

- 6. Make certain that the power source conforms to the requirements of your equipment.
- 7. Provide adequate protection for guarding around the moving parts such as the shaft and pulleys.
- 8. Disconnect the power before servicing.
- 9. Release all pressure within the system before servicing any component.
- 10. Drain all liquids from the system before servicing.
- 11. Secure the discharge lines before starting the pump. An unsecured discharge line may whip, causing personal injury and/or property damage.
- Check the hoses for weak or worn condition before each use. Make certain that all connections are tight and secure.
- 13. Periodically inspect the pump and the system components. Perform routine maintenance as required (see Maintenance section).
- 14. When wiring an electrically-driven pump, follow all electrical and safety codes, as well as the most recent National Electrical Code (NEC) and the Occupational Safety and Health Act (OSHA).

## **General Safety Information Continued**

15. WARNING: Because of the risk of electrical shock, all wiring should be done by a qualified electrician.

WARNING: DO NOT handle a pump or pump motor with wet hands or when standing on a wet or damp surface, or while standing in water.

16. Do not operate a gasoline engine in an enclosed area. Be sure the area is well ventilated.

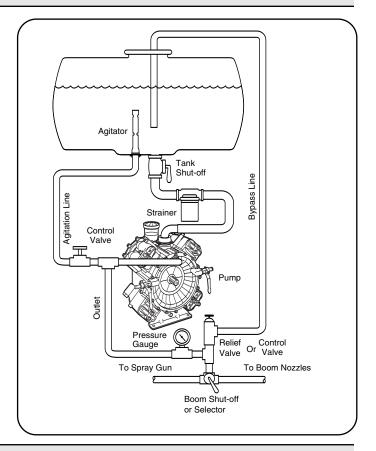
- 17. Use only pipe, hose and fittings rated for the maximum rated pressure of the pump or pressure that the pressure relief valve is set. Check with a local supplier for the proper pressure rating. Do not use *used* pipe!
- 18. Do not use these pumps for pumping water or other liquids for human or animal consumption.
- 19. Do not pressure feed pump inlet.

### Installation

- 1. Always mount the pump with oil sight tube in the upright position.
- 2. The correct type and size of hose are vital to good performance:
  - a. Use good quality inlet hose, compatible with fluids being pumped and with good elasticity to reduce inlet water hammer or pulsation. Be sure that the hose is not too rigid but capable of operating at low vacuums without collapsing. The diameter of the inlet hose should be at least that of the pump inlet port size and preferably one size larger if the inlet line is longer than approximately 6 feet.
  - b. Use only approved high pressure hose on the discharge side of the pump.
- 3. Most ports are provided with hose barb connections. Use good quality hose clamps, and tighten securely.

NOTE: Use only pipe, fittings, accessories, hose, etc. rated for the maximum pressure rating of the pump.

See the illustration for typical system hook-up.
 The diagram shows necessary components and accessories and their connections within the complete system.



# **Pump Operation Instructions**

- Be sure the oil is halfway up the clear oil sight tube. If necessary, fill to the correct level with Hypro Oil (Part Number 2160-0038). Hypro Oil is a specially formulated, high-grade, nondetergent, SAE 30 weight oil designed to prolong pump life.
- Make sure the suction hose barb is tightly screwed onto the suction union, and that there are no air leaks on the inlet side of the pump.
- Check the charge pressure on the pulsation dampener before starting the pump. The pressure is checked with a standard automotive air gauge. The pressure should be at approximately 20% of your operating spray pressure.
- The relief valve bypass port should be connected back to the liquid tank unrestricted. Do not hook the bypass line back to the inlet port or inlet hose.
- 5. Always allow the pump to start under low pressure by putting the pressure release lever in the pump position.
- Start the pump and run for approximately one minute at low pressure. Stop the pump and check the oil level in sight glass. Oil should be halfway up the sight glass. Add Hypro Oil (Part Number 2160-0038) if necessary.
- Return the pressure release lever to the pressure position and adjust the pump to the desired pressure by changing the relief valve setting on the control unit, relief valve, or unloader.

## **Troubleshooting**

SYMPTOM	PROBABLE CAUSE(S)	CORRECTIVE ACTION
The pump does not draw water.	One or more valves are seating improperly.	Remove valve and check for debris.
	Suction line is plugged or collapsed. Clogged strainer.	Examine suction line. Clean strainer.
The liquid flow is irregular.	The charge in the pulsation damper is incorrect.	Check pressure in pulsation damper (approximately 20% of operating pressure).
	One or more valves are seating improperly.	Remove valve and check for debris. Examine the valve seatings and clean them.
Output drops and the pump is noisy.	Oil level is too low.	Add oil to correct level (halfway up the sight tube).
Oil comes out of the discharge port or oil is a milky color.	One or more diaphragms split.	Remove manifold and heads. Drain oil and clean crankcase of water. Replace diaphragms, heads and manifold. Refill with Hypro Oil (Part No. 2160-0038).



### **Hazardous Substance Alert**

- 1. Always drain and flush the pump before servicing or disassembling for any reason (see instructions).
- 2. Always drain and flush pumps prior to returning unit for repair.
- 3. Never store pumps containing hazardous chemicals.
- 4. Before returning pump for service/repair, drain out all liquids and flush unit with neutralizing liquid. Then, drain the pump. Attach tag or include written notice certifying that this has been done. Please note that it is illegal to ship or transport any hazardous chemicals without United States Environmental Protection Agency Licensing.

### **Maintenance**

- 1. After use, flush the pump with clean water.
- 2. Hypro diaphragm pumps come with oil in the crankcase. Hypro recommends changing oil after 40 hours of break-in operation and every three months or 500 hours, whichever comes first. Use Hypro Oil (part number 2160-0038). Hypro Oil is a specially formulated, high-grade, nondetergent, SAE 30 weight oil designed to prolong pump life.

To drain the oil from the pump, remove the oil drain plug and rotate the shaft until the oil stops flowing out. To fill the pump with oil, slowly pour the oil into sight tube while turning the pump shaft. Turning the pump shaft purges all the air out of the crankcase. Always change oil when replacing diaphragms.

 For winter storage or if a freezing condition will be encountered, flush pump with a 50/50 mixture of water and antifreeze.

#### Valve Replacement

Occasionally debris can cause the valves to not seat properly or damage the o-rings. To check for this problem, follow these steps.

- Remove valve retainers and valve holders. With holders removed, the valves can readily be removed and checked for debris or wear. Check o-rings as well. See the parts list for appropriate valve and o-ring kits.
- 2. Replace the necessary parts and reassemble.

CRANKCASE OIL CAPACITIES						
Model	Capacity		Model	Capacity		
9910-D813	19 oz.		9910-D1265	1 qt., 10 oz.		
9910-D1064	24 oz.		9910-D1516	2 qts., 13.5 oz.		

### **A** CAUTION

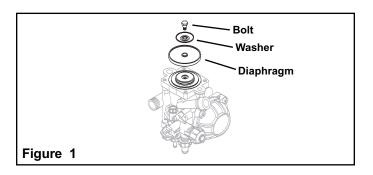
Oil crankcases capacities are approximate. Fill oil to proper level in sight glass. Always make sure all the air is purged out of crankcase prior to operating.

### **Maintenance**

#### **Maintenance Schedule**

REGULAR SERVICE PERIOD			Each	First	Every 3	Every 6
Performed at every indicated month or operating hour interval, whichever comes first.			Use	month or 40 hours	months or 500 hours	months or 1000
Item						hours
Crankcase Oil	Check Level	Х	Х			
	Replace			X	X	
Gearbox Oil	Check Level	X	X			
	Replace		Ţ	Х	X	
Pulsation Dampener Pressure	Set to 20% of working PSI	Х	1			
(in models with dampeners)	Check		5 5	X	X	
Diaphragms	Replace			. 3	X	
Valves	Check				X	
	Replace		-			X
O-rings	Check				X	
100	Replace					X

## **Diaphragm Replacement**



#### Diaphragm Replacement: D813, D1064, D1265, D1516

Change diaphragms every 500 hours or three months, whichever comes first.

- 1. Drain oil from crankcase (refer to Maintenance, p.4).
- 2. Remove pump head bolts and heads.
- Remove the bolt securing the diaphragm (see Figure 1).
- Remove the old diaphragm and the washer (see Figure 1).
- Install a new diaphragm; then, turn the crankshaft to bring the piston to its down-stroke and seat the diaphragm into the sleeve groove.
- 6. Install the washer and bolts removed in steps 3 and 4. Refer to parts breakdown for proper torque.
- Replace the pulsation dampener diaphragm by first bleeding the air from the dampener. Remove the bolts from the dampener cover and replace the diaphragm. Reassemble the cover in place and charge the dampener to 20% of the operating pressure.
- Refill the crankcase with Hypro Oil (part number 2160-0038). Rotate the shaft to distribute the oil, and fill to proper level.

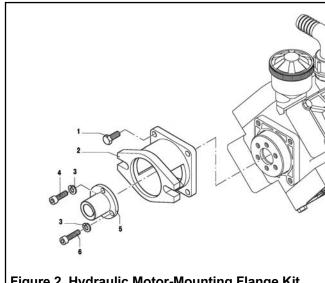


Figure 2. Hydraulic Motor-Mounting Flange Kit

## Parts List for Flange Kit 9910-HYD5312

REF. NO.	PART NUMBER	DESCRIPTION	QTY. REQID.
1	9910-160670	M10x25 Hex Bolt	4
2	9910-6211	Flange	1
3	9910-200231	Lockwasher	3
4	9910-620470	M10x20 Bolt	3
5	9910-6682	Coupling	1
6	9910-160671	M10x25 Bolt	3

NOTE: When ordering parts, give QUANTITY, PART NUMBER, DESCRIPTION, and COMPLETE PUMP MODEL NUMBER. Reference numbers are used ONLY to identify parts in the drawing and are NOT to be used as order numbers.

### Parts List for 9910-KIT2204, 9910-KIT2200 and 9910-KIT2203

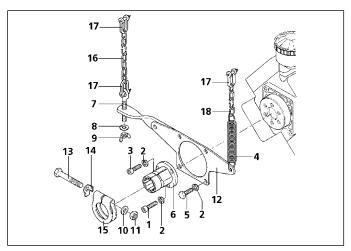


Figure 3. Female Splined Coupler Kit 9910-KIT2204 Installation

#### Parts List for 9910-KIT2204

REF. NO.	PART NUMBER	DESCRIPTION	QTY. REQID.
1	9910-160671	M10x25 Bolt	3
2	9910-200231	Washer	10
3	9910-620470	M10x20 Bolt	3
4	9910-650380	Spring	1
5	9910-620340	M10x20 Bolt	4
6	9910-620270	Shaft	1
7	9910-320630	Eye bolt	1
8	9910-320620	Washer	1
9	9910-320610	Wing nut	1
10	9910-320131	Washer	1
11	9910-320130	Nut	1
12	9910-650350	Pump bracket	1
13	9910-320170	M12x75 Bolt	1
14	9910-500171	Washer	1
15	9910-500160	Clamp	1
16	9910-320640	Chain	1
17	9910-650340	Chain hook	4
18	9910-320641	Chain	1

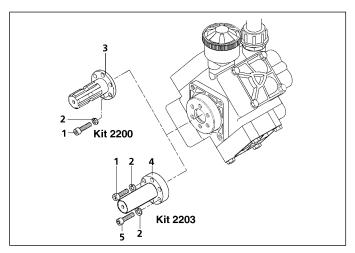


Figure 4. Male Splined Shaft Kit 9910-KIT2200 and Solid Shaft Kit 9910-KIT2203

#### Parts List for 9910-KIT2200 and 9910-KIT2203

REF. NO.	PART NUMBER	DESCRIPTION	QTY. REQID.
1	9910-160671	M10x25 Bolt	3
2	9910-200231	Washer	6
3	9910-620240	Shaft, 6 spline	1
4	9910-621600	Shaft, 1 inch	1
5	9910-620470	M10x20 Bolt	3

## **Shaft Adapter Kit Installation**

Order appropriate shaft kit according to chart on page 2.

### Female Splined Coupler Kit 9910-KIT2204 (See Fig. 3)

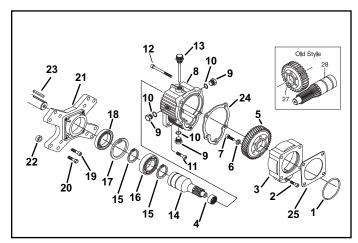
- 1. Install the splined shaft adapter (Ref. 6) onto the pump shaft and secure with three allen head bolts (Ref. 1) and three washers (Ref. 2).
- 2. Install the torque arm bracket over the shaft of the pump. Align the holes and secure with the four bolts (Ref. 5) and four washers (Ref. 2) placed in the top two holes in the bracket.
- 3. Position the clamp (Ref. 15) over the groove in the splined shaft adapter. Install the bolt (Ref. 13) into the clamp.

- 4. Slide the pump assembly onto the PTO shaft and secure by tightening the bolt (Ref. 13).
- 5. Attach chains to the bracket and secure to the tractor to prevent rotation of the pump during operation.

# Solid Shaft Kit 9910-KIT2203 Male Splined Shaft Kit 9910-KIT2200 (See Fig. 4)

1. Install shaft adapter onto pump and secure with allen bolts and washers.

### Parts List for Gear Reduction Kit 9910-KIT1642



Ref. No.	Description	Tightening Torque		
		In. Lbs.	Nm	
2	Bolt	218.7	24.5	
7	Bolt	171.4	19.6	
9	Plug	171.4	19.6	
11	Bolt	218.7	24.5	
12	Bolt	218.7	24.5	
19	Bolt	218.7	24.5	
20	Bolt	218.7	24.5	

REF. NO.	PART NUMBER	DESCRIPTION	QTY. REQ D.
1	9910-620561	O-Ring	1
2	9910-180030	M8x20 Bolt	1
3	9910-621000	Pump Adapter Flange	1
4	9910-620990	Bearing	1
5	9910-651620	Gear	1
6	9910-200231	Lock Washer	6
7	9910-160671	Bolt 1" Long	3
8	9910-620960	Gearbox Body	1
9	2406-0023	Plug	3
10	9910-740290	O-Ring	3
11	9910-540290	M8x25 Bolt	4
12	9910-621010	M10x75 Bolt	4
13	9910-1140370	Dipstick	1
14	9910-651610	Pinion Gear	1
15	9910-320240	Retaining Ring (Ext.)	2
16	9910-961780	Bearing	1
17	9910-961790	Retaining Ring (Int.)	1
18	9910-961800	Seal	1
19	9910-651000	Bolt	4
20	9910-961900	Bolt	4
21	9910-1320940	Engine Adapter Flange	1
22	9910-961770	Spacer	4
23	9910-650990	Key	1
24	9910-620950	Gasket	1
25	9910-650270	Gasket	1
27	9910-620980	Gear	1
28	9910-650400	Pinion Gear	1

### Gear Reduction Kit 9910-KIT1642 Installation

#### NOTE:

- ☐ Use support for all pumps that weigh 25 lbs. or more.
- ☐ Use Loctite 242 Thread Locker, or equivalent, for complete assembly.
- ☐ The following reference numbers refer to the gearbox illustration above.

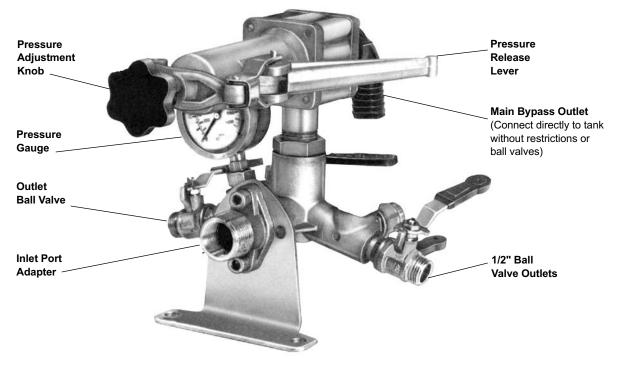
The 9910-KIT1642 gear reducer was designed for direct mounting the 9910-D813, -D1064 and -D1265 onto 8 - 18 hp gas engines with flange mount and 1" solid shafts.

- On the 9910-D813, -D1064 and -D1265, the square metal plate must be removed from the shaft side of the pump. Lubricate the o-ring (Ref. 1) in the pump adapter flange (Ref. 3). Slip the flange over machined surface of casting of the brass spacer ring installed on the shaft of all the 9910-D813,-D1064 and -D1265 pumps.
- 2. Install the pump gear (Ref. 5) with pilot diameter of gear inserted into the inner-diameter of the pump shaft. Secure firmly onto the shaft using 10x25 mm allen head bolts (Ref. 7) and lock washers (Ref. 6).
- Align holes in pump adapter flange (Ref. 3) with threaded holes in the pump body. Lubricate the gasket (Ref. 24) and place in position on gearbox body (Ref. 8). Install the gearbox body (Ref. 8) on the pump adapter flange (Ref. 3) and secure firmly with 10x75

- mm allen head bolts (Ref. 12). Install the 8 x 20 mm allen head bolt (Ref. 2) and securely tighten.
- 4. Install the engine flange adapter (Ref. 21) raised side out to engine boss, using 5/16"x1"x 24 N.F. allen head bolts (Ref. 19). Lock firmly into place.
- Insert the long key (Ref. 23) into engine shaft keyway. Align the keyway in the gear reducer input shaft (Ref. 14) and slide the pump and gear reducer onto the engine shaft.
- 6. Align the holes in gearbox body (Ref. 8) with the threaded holes in the engine flange adapter (Ref. 21). Insert the 8x25 mm allen head bolts (Ref. 11) through the gearbox body (Ref. 8) and thread into the engine flange adapter (Ref. 21). Securely tighten with the allen wrench provided.
- 7. Dipstick (Ref. 13) must always be installed or reinstalled in the uppermost threaded hole of the gearbox body (Ref. 8). Both the plugs (Ref. 9) and dipstick (Ref. 13) are all interchangeable for gear reduction mounting convenience.
- 8. Fill the gear case with 90W gear lube. To properly fill, first tighten the bottom drain plug (Ref. 9); second, remove the side level plug (Ref. 9) and the dipstick (Ref. 13). Fill until the gear lube is no higher than the mark on the dipstick.
- 9. Replace and tighten the side level plug and the dipstick.

### Control Unit 9910-GS50GI

The 9910-GS50GI control unit is designed for the control of pressures up to 725 psi and flows up to 48 gpm. It consists of an adjustable pressure relief valve, a manual pressure release lever, and three individual ball valve-controlled, 1/2" O.D., hose barb outlets.



Model 9910-GS50GI shown with Remote Mounting Kit No. 9910-KIT1742.

### Installation

#### Remote Mounting\* (Use Kit No. 9910-KIT1742)

- Remove the studs (Ref. 61) from the control unit body (Ref. 62).
- Insert the lubricated o-rings (Ref. 25) into the groove of the relief valve body and the port adapter (Ref. 37).
- 3. Install the mounting bracket (Ref. 29) in the desired position and secure.
- Mount the control unit and the port adapter on opposite sides of the mounting bracket and secure

\*Refer to the parts list on page 9 for part number references.

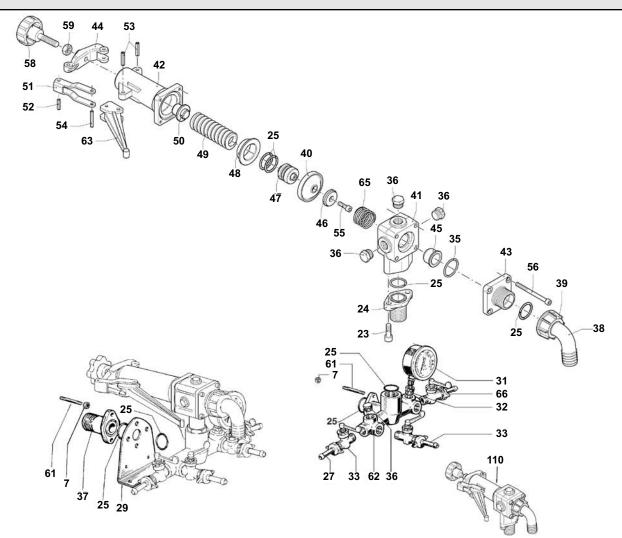
with studs (Ref. 61).

- With a high pressure hose, connect the NPT fitting on the control unit to the NPT fitting on the discharge manifold of the pump.
- 6. Connect the bypass hose to the bypass port hose barb elbow (Ref. 38) and run it unrestricted back to the tank.
- 7. Connect the desired amount of lines to the outlet port hose barbs (Ref. 33). Unused ports can be shut off with the ball valve, or they can be plugged.

## Operation

- 1. Refer to the pump operation instructions for the proper operation of the pump.
- 2. The control unit can be put into full bypass mode by lifting the pressure release lever into the up position.
- 3. With the pressure release lever in the down (pressure) position, pressure can be controlled with
- the adjustment knob at the end of the relief valve. Turning it clockwise will increase the operating pressure and turning it counterclockwise will decrease the pressure.
- 4. Flow can be controlled with the ball valves on each of the outlet ports.

## Parts List for Control Unit 9910-GS50GI



		1	
REF.	PART		QTY.
NO.	NUMBER	DESCRIPTION	REQ D.
<b>7</b>	9910-380240	Nut	2
23	9910-620610	M8x30 Bolt	2
24	9910-850711	Flange 3/4□	1
<b>=25</b>	9910-550350	O-Ring	6
26	9910-680330	Flange	1
27	9910-110131	Fitting 1/2"	3
<b>■</b> 29	9910-320406	Bracket	1
31	2640-0002	Pressure gauge (1500 PSI)	1
32	9910-130170	Pipe reducer	1
33	9910-130491	Right ball valve	2
35	9910-280220	O-Ring	1
□ 36	9910-130171	Plug	3
37	9910-550393	Port adapter 1 □NPT OD,3/4□ID	1
<b>■</b> 38	9910-550370	Elbow, 90□	1
39	9910-550242	Barb nut	1
40	9910-390740	Diaphragm	1
□ 41	9910-680412	Valve body	1
42	9910-680423	Spring housing	1
43	9910-680432	Discharge flange	1
44	9910-680442	Tension adj. support	1
45	9910-680460	Valve seat retainer	1
46	9910-680470	Valve seat	1
□ 47	9910-680480	Valve piston	1
□ 48	9910-680490	Piston valve seat	1

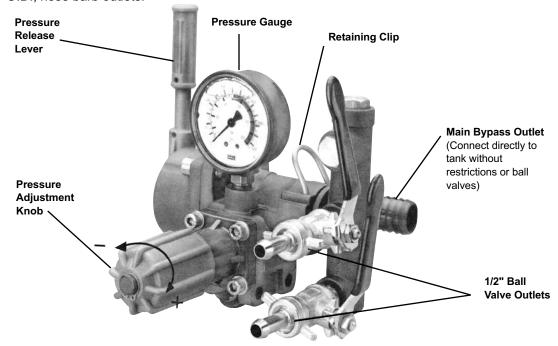
REF. NO.	PART NUMBER	DESCRIPTION	QTY. REQ.D.
49	9910-680500	Regulating spring	1
50	9910-680510	Spring guide	1
51	9910-680520	Lever guide	1
52	9910-680530	Lever guide pin	1
53	9910-680540	Support pin	2
54	9910-680550	Roll pin	1
55	9910-680700	M6x20 Bolt	1
□ 56	9910-680570	M6x60 Bolt	4
58	9910-660130	Control knob	1
59	9910-180150	Nut	1
61	9910-720390	Stud	2
<b>■</b> 62	9910-680400	Control unit body	1
63	9910-680452	Control lever	1
65	9910-320420	Spring	1
66	9910-KIT2497	1/2" barb ball valve	1
□110	9910-689060	Complete reg valve	1

<sup>□</sup> Repair Kit No. 9910-KIT1732 consists of: six Ref. 25, one Ref. 35, one Ref. 40, one Ref. 45, one Ref. 46, one Ref. 55, and one Ref. 65.

<sup>■</sup> Remote Mounting Kit 9910-KIT1742 consists of: two Ref. 7, one Ref. 25, one Ref. 29, one Ref. 37, and two Ref. 61.

### Control Unit 9910-VDR50

The Model 9910-VDR50 Control Unit is designed for the control of pressures up to 725 psi and flows to 35 gpm. It consists of an adjustable pressure relief valve, a manual pressure release lever, and two individual ball valve-controlled, 1/2" O.D., hose barb outlets.



### Installation

#### **Direct Mounting\***

- Locate the pump discharge manifold. With o-rings (Ref. 13) lubricated and in position on selector housing inlet (Ref. 17), plug into the discharge manifold of the pump. Lock into place with the retainer clip (Ref. 10) and cotter pin (Ref. 53).
- Connect the bypass hose to the bypass port hose barb elbow (Ref. 1), and run it unrestricted back to the supply tank.
- Connect the desired number of high pressure outlet hoses to the outlet hose barbs (Ref. 56). The unused hose barb can be shut off with the ball valves provided.

NOTE: For all discharge hoses, use hose with an operating pressure rating that is equal or greater than the maximum pressure rating of the pump.

#### Remote Mounting\*

- 1. Install the mounting bracket (Ref. 52) in the desired position and secure.
- 2. With the o-rings (Ref.13) lubricated and in position on the selector housing inlet (Ref. 17), assemble into the 3/4" (M) NPT female adapter (Ref. 48). Lock in place with the retainer clip (Ref. 10) and cotter pin (Ref. 53).
- 3. With o-rings (Ref. 13) lubricated and in position on the 3/4" (M) NPT male adapter (Ref. 43), slip into the pump discharge manifold. Lock in place with the retainer clip (Ref. 1) and the cotter pin (Ref. 53).
- 4. With high pressure hose, connect the NPT fitting on the discharge manifold of the pump with the NPT fitting on the control unit.
- 5. Connect the bypass hose to the bypass hose barb elbow (Ref.1), on the control unit and run it unrestricted back to the tank.
- 6. Connect the desired number of high pressure outlet hoses to the outlet hose barbs (Ref. 56). Unused hose barbs can be shut off with the ball valves provided.

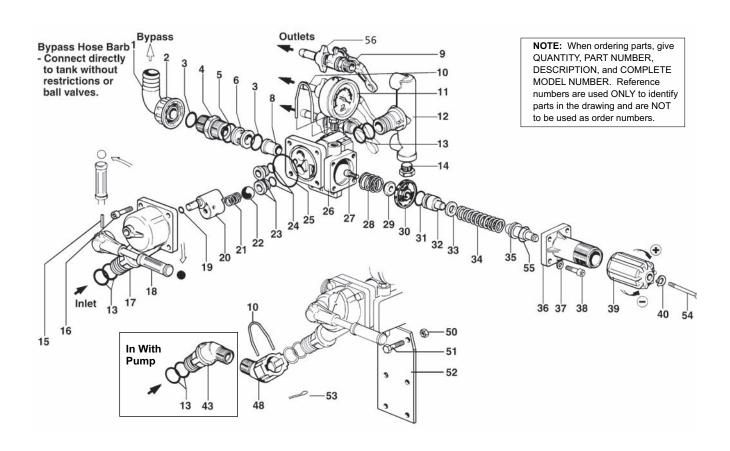
\*Refer to the parts list on page 11 for part number references.

## **Operation**

- 1. Refer to the pump operation instructions for the proper operation.
- The control unit can be put into full bypass mode by turning the pressure release lever (Ref. 18) counterclockwise as far as it will go.
- 3. With the pressure release lever (Ref. 18) rotated
- clockwise to pressure position, pressure can be adjusted by rotating the pressure adjustment knob (Ref. 39) clockwise for more pressure or counterclockwise for less pressure.
- 4. Flow can be controlled by ball valves on each of the outlet ports.

Form L-1383 (12/11, Rev. B)

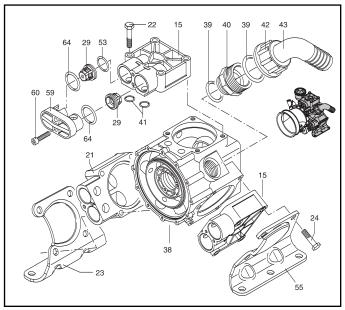
## Parts List for Control Unit 9910-VDR50

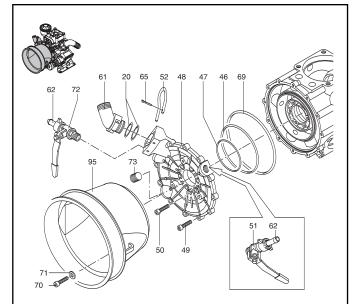


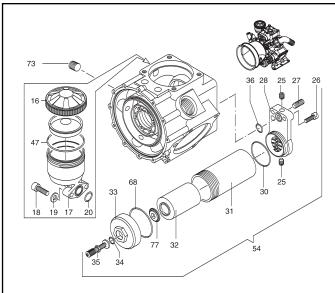
REF.	PART		QTY.
NO.	NUMBER	DESCRIPTION	REQ D.
1	9910-550370	Hose Barb	1
2	9910-550242	Nut	1
3	9910-550350	O-ring	2
4	9910-1040780	Port Adapter	1
5	9910-550040	O-ring	1
6	9910-1040670	Spacer	1
8	9910-1040660	Valve Seat	1
9	9910-130491	Ball Valve w/o hose barb assy.	2
10	9910-1040690	Retainer Clip	2
11	9910-550545	Gauge	1
12	9910-1040680	Outlet Manifold	1
13	9910-390180	O-ring	8
14	9910-130171	Plug	2
15	9910-1040820	Pin	1
16	9910-180030	M8x20 Bolt	4
17	9910-1040720	Selector Housing	1
18	9910-1040730	Pressure Release Lever	1
19	9910-1080200	O-ring	1
20	9910-1040700	Selector Body	1
21	9910-850680	Spring	1
22	9910-850660	Ball	1
23	9910-850650	Seat	2
24	9910-740290	O-ring	2
25	9910-1040710	O-ring	11
26	9910-1040600	Main Body	1

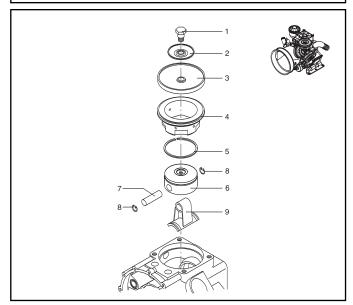
REF.	PART NUMBER	DECODIDEION	QTY.
NO.		DESCRIPTION	REQ D.
27	9910-680560	M6x16 Bolt	1
28	9910-1040650	Spring	1
29	9910-1040640	Valve Cap	1
30	9910-1040630	Diaphragm	1
31	9910-880830	O-ring	1
32	9910-1040620	Piston	1
33	9910-850440	Spacer	1
34	9910-1040830	Spring	1
35	9910-394770	Spring Guide	1
36	9910-1040610	Spring Guide Body	1
37	9910-550331	Washer	4
38	9910-780330	M6x20 Bolt	4
39	9910-394790	Knob	1
40	9910-480550	Snap Ring	4
43	9910-1040761	3/4" (M) NPT Male Adapter	1
48	9910-1040771	3/4" (M) NPT Female Adapter	1
49	9910-550210	1" Straight Hose Barb	1
50	9910-390270	Nut	2
51	9910-180370	M8x25 Bolt	2
52	9910-850690	Mounting Bracket	1
53	9910-1040950	Cotter Pin	2
54	9910-1150650	M3x60 Bolt	1
55	9910-770130	O-ring	1
56	9910-110130	Hose barb assembly 1/2"	2

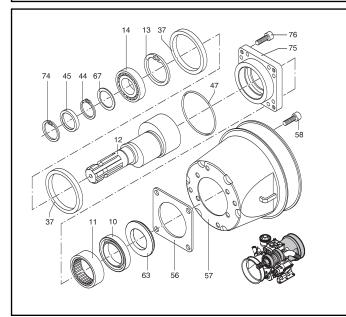
# Parts Illustrations for Model 9910-D813

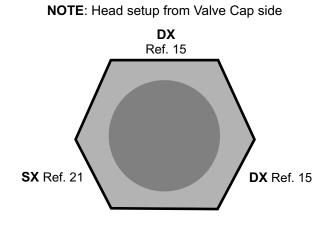












## Parts List for Model 9910-D813

REF.	PART		QTY.
NO.	NUMBER	DESCRIPTION	REQID.
1	9910-580360	Retaining bolt	3
2	9910-1040180	Retaining bolt washer	3
3	9910-1040080	Diaphragm, Desmopan (Std.)	3
3A	9910-1040081	Diaphragm, Buna-N (Opt.)	3
3B	9910-104008T	Diaphragm, Buna-N with	3
02	00101010001	Teflon Coating (Opt.)	
4	9910-1500080	Piston sleeve	3
5	9910-650190	Piston ring	3
6	9910-1040120	Piston	3
7	9910-1040070	Connecting pin	3
8	9910-1040270	Snap ring	6
9	9910-1800050	Connecting rod	3
10	9910-1400150	Shaft seal	1
11	9910-650200	Roller bearing	1
12	9910-1800200	Crankshaft	1
13	9910-161050	Retainer ring	1 1
14	9910-161060	Bearing	1
15	9910-1040551	Head (DX)	2
16	9910-1800060	Oil cap	1
17	9910-680031	Oil cap Oil reservoir	1
18	9910-680350	M8x35 Bolt	2
19	9910-380241	Washer	2
20	9910-390180	O-ring	3
21	9910-1040552	Head (SX)	1
22	9910-1480040	M12x60 Bolt	8
23	9910-1800440	Left base	1
24	9910-750060	M12x65 Bolt	4
25	9910-1040470	Plug	2
26	9910-320360	M8x22 Bolt	2
27	9910-320300	Plug (oil drain)	1
28	9910-1800290	Pulsation damper flange	
29	9910-1409050	Valve assembly	6
30	9910-540360	O-ring	1
31	9910-1800280	Pulsation damper body	
32	9910-1800300	Diaphragm	1
33	9910-1800270	Pulsation damper cap	1
34	9910-650542	O-ring	
35	9910-1800350	Air Valve	1
36	9910-640070	O-ring	1
37	9910-1040340	Retaining ring	2
38	9910-1800140	Pump Body	1
39	9910-250310	O-ring	2
40	9910-540530	Threaded adapter	1
41	9910-770571	O-ring	6
42	9910-540540	Hose barb nut	1
43	9910-540550	Hose barb 1-1/2"	1 1
44	9910-1040570	Retainer ring	1
45	9910-1040050	Oil seal	1
46	9910-1800161	O-ring	1
47	9910-1040060	O-ring	3
48	9910-1800150	Manifold	1
49	9910-1040370	M6x22 Bolt	12
50	9910-780060	M6x25 Bolt	6
51	9910-130491	Outlet ball valve w/o barb	1
52	9910-1040690	Retainer clip	1 1
53	9910-620030	O-ring	6
54	9910-620030 9910-KIT1536	Pulsation damper assy	1
55	9910-1800430	Right base	
56	9910-1400140	Flange	1
57	9910-1500350	Shield	1
58	9910-820670	M10x16 Bolt	4
59	9910-1300190	Valve retainer	3
	,	,	

REF.	PART		QTY.
NO.	NUMBER	DESCRIPTION	REQ D.
60	9910-620610	M8x30 Bolt	6
61	9910-1040760	Outlet adapter (3/4" BSP)	1
61	9910-1040761	Outlet adapter (3/4□NPT)	1
62	9910-110131	Hose barb	2
63	9910-1400110	Flange	1
64	9910-540361	O-ring	6
65	9910-1040950	Cotter pin	1
66	N/A	Oil breather cap	1
67	9910-1040850	Washer	1
68	9910-650560	Dampener o-ring	1
69	9910-1400120	O-ring	1
70	9910-1343510	M6x14 Bolt	3
71	9910-881710	Washer	3
72	9910-130492	Outlet ball valve w/ barb	1
73	9910-1800240	Plug	2
74	9910-1460490	Snap ring	1
75	9910-1800210	Flange	1
76	9910-180030	M8x20 Bolt	8
77	9910-1800311	Plate	1

Ref. No.	Description	Tightening Torque	
	_	In. Lbs.	Nm
1	Bolt	262.5	29.4
22	Bolt	435.5	49.0
24	Bolt	320.8	36.1
26	Bolt	171.4	19.6
49	Bolt	87.5	9.8
50	Bolt	87.5	9.8
58	Bolt	87.5	9.8
60	Bolt	435.5	49.0
73	Plug	87.5	9.8
76	Bolt	87.5	9.8





41

6



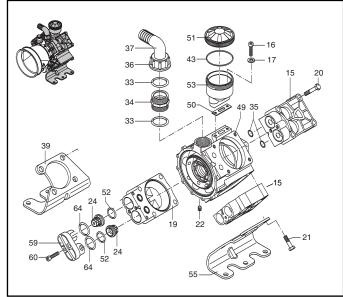
9910-KIT1963 Valve Kit	
Ref. No.	Qty.
29 53	6

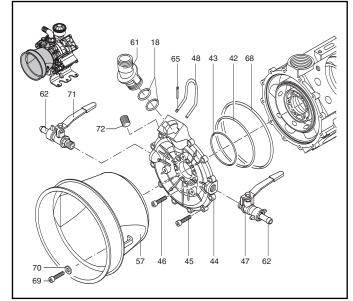


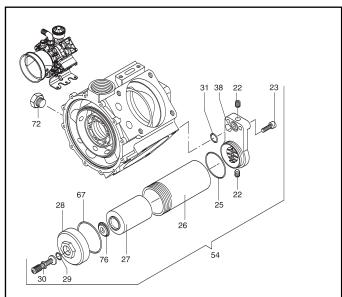
9910-KIT2376 O-Ring Kit		
Ref. No.	Qty.	
20	3	
30	1	
36	1	
39	2	
41	6	
46	1	
47	3	
53	6	
64	6	
69	1	

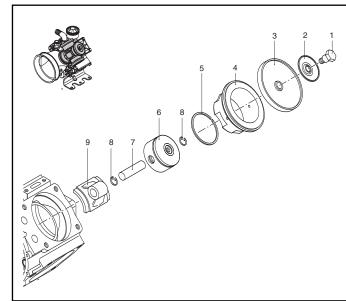
NOTE: When ordering parts, give QUANTITY, PART NUMBER, DESCRIPTION, and COMPLETE PUMP MODEL NUMBER. Reference numbers are used ONLY to identify parts in the drawing and are NOT to be used as order numbers.

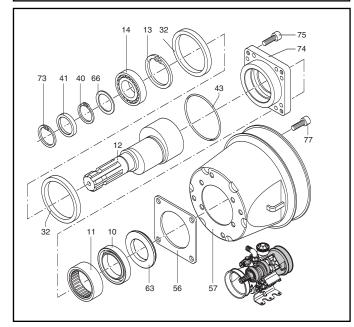
# Parts Illustrations for Model 9910-D1064

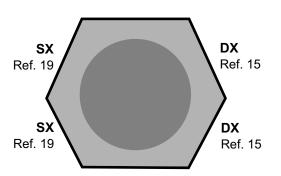












NOTE: Head setup from Valve Cap side

Form L-1383 (12/11, Rev. B)

# Parts List for Model 9910-D1064

REF.	PART		QTY.
NO.	NUMBER	DESCRIPTION	REQID.
1	9910-580360	Retaining bolt	4
2	9910-1040180	Retaining bolt washer	4
3	9910-1040080	Diaphragm, Desmopan (Std.)	4
3A	9910-1040081	Diaphragm, Buna-N (Opt.)	4
3B	9910-104008T	Diaphragm, Buna-N with	4
		Teflon Coating (Opt.)	
4	9910-1500080	Piston sleeve	4
5	9910-650190	Piston ring	4
6	9910-1040120	Piston	4
7	9910-1040070	Connecting pin	4
8	9910-1040270	Snap ring	8
9	9910-1800050	Connecting rod	4
10	9910-1400150	Shaft seal	1
11	9910-650200	Roller bearing	1
12	9910-1800200	Crankshaft	1
13	9910-161050	Retainer ring	1
14	9910-1800170	Bearing	2
15	9910-1040551	Head (DX)	2
16	9910-680350	M8x35 Bolt	2
17	9910-380241	Washer	2
18	9910-390180	O-ring	2
19	9910-1040552	Head (SX)	2
20	9910-1480040	M12x60 Bolt	8
21	9910-750060	M12x65 Bolt	8
22	9910-1040470	Plug	3
23	9910-320360	M8x22 Bolt	2
24	9910-1409050	Valve assembly	8
25	9910-540360	O-ring	1
26	9910-1800280	Pulsation damper body	1
27	9910-1800300	Diaphragm	1
28	9910-1800270	Pulsation damper cap	1
29	9910-650542	O-ring	1
30	9910-1800350	Air Valve	1
31	9910-640070	O-ring	1
32	9910-1040340	Retaining ring	2
33	9910-250310	O-ring	2
34	9910-540530	Threaded Adapter	1
35	9910-770571	O-ring	8
36	9910-540540	Hose barb nut	1
37	9910-540550	Hose barb 1-1/2"	1
38	9910-1800290	Mount	1
39	9910-1820080	Left base	1
40	9910-1040570	Retaining ring	1
41	9910-1040050	Oil seal	1
42	9910-1800161	O-ring	1
43	9910-1040060	O-ring	3
44	9910-1800150	Manifold	1
45	9910-1040370	M6x22 Bolt	12
46	9910-780060	M6x25 Bolt	6
47	9910-130491	Outlet ball valve w/o barb	1
48	9910-1040690	Retainer clip	1
49	9910-1820040	Pump body	1
50	9910-750040	Gasket	1
51	9910-1800060	Black cap	1
52	9910-620030	O-ring	8 1
53 54	9910-750030	Oil reservoir	1
	9910-KIT1538	Pulsation damper assy	
55 56	9910-1820070 9910-1400140	Right base Flange	1 1
57	9910-1400140	Shield	2
58	9910-1500350	M10x16 Bolt	4
59	9910-820870	Valve retainer	4
00	3310-1300130	vaive retaille	7

REF.	PART		QTY.
NO.	NUMBER	DESCRIPTION	REQ D.
60	9910-620610	M8x30 Bolt	8
61	9910-1040760	Outlet adapter (3/4" BSP)	1
61	9910-1040761	Outlet adapter (3/4" NPT)	1
62	9910-110131	Hose barb	2
63	9910-1400110	Flange	1
64	9910-540361	O-ring	8
65	9910-1040950	Cotter pin	1
66	9910-1040850	Washer	1
67	9910-650560	Dampener o-ring	1
68	9910-1400120	O-ring	1
69	9910-1343510	M6x14 Bolt	3
70	9910-881710	Washer	3
71	9910-130492	Outlet ball valve w/ barb	1
72	9910-1800240	Plug	2
73	9910-1460490	Snap ring	1
74	9910-1800210	Flange	1
75	9910-180030	M8x20 Bolt	8
76	9910-1800311	Plate	1
77	9910-820670	M10x16 Bolt	4

Ref. No.	Description	Tightening	g Torque
		In. Lbs.	Nm
1	Bolt	262.5	29.4
16	Bolt	87.5	9.8
20	Bolt	435.5	49.0
21	Bolt	320.8	36.1
23	Bolt	171.4	19.6
45	Bolt	87.5	9.8
46	Bolt	87.5	9.8
60	Bolt	171.4	19.6
72	Plug	87.5	9.8
75	Bolt	87.5	9.8
77	Bolt	87.5	9.8







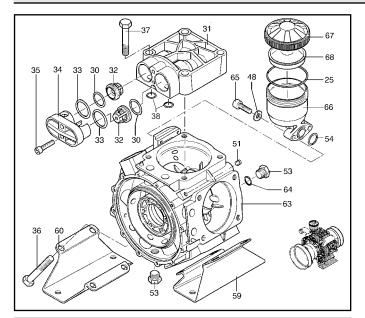
9910-KIT2480 Diaphragm Kit Desmopan		
Ref. No.	Qty.	
3 27	4 1	
35	8	

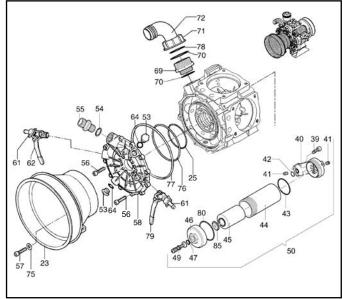
9910-KIT1964 Valve Kit	
Qty.	
8 8	

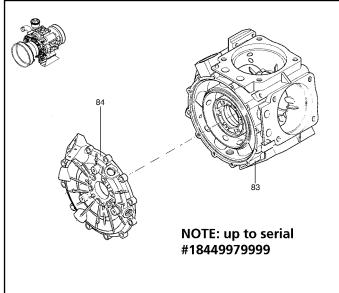
9910-KIT2378 O-Ring Kit		
Ref. No.	Qty.	
18	2	
25	1	
31	1	
33	2	
35	8	
42	1	
43	3	
52	8	
64	8	
68	1	

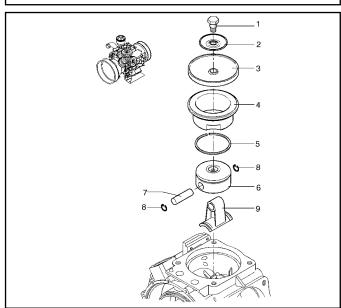
**NOTE**: When ordering parts, give QUANTITY, PART NUMBER, DESCRIPTION, and COMPLETE PUMP MODEL NUMBER. Reference numbers are used ONLY to identify parts in the drawing and are NOT to be used as order numbers.

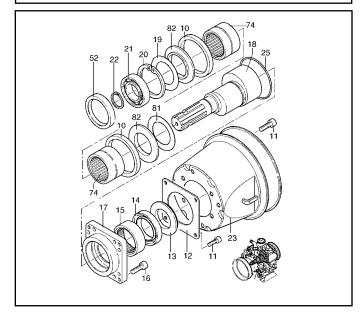
# Parts Illustrations for Model 9910-D1265

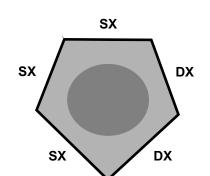












NOTE: Head setup from Valve Cap side

Form L-1383 (12/11, Rev. B)

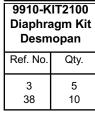
# Parts List for Model 9910-D1265

REF.	PART		QTY.
NO.	NUMBER	DESCRIPTION	REQID.
1	9910-580360	Retaining bolt	5
2	9910-1040180	Diaphragm retainer washer	5
3 3A	9910-1040080 9910-1040081	Diaphragm-Desmopan (Std.) Diaphragm-Buna-N (Opt.)	5 5
3B	9910-104008T	Diaphragm, Buna-N with	5 5
35	3310-1040001	Teflon Coating (Opt.)	
4	9910-1500080	Piston sleeve	5
5	9910-650190	Piston ring	5
6	9910-1040120	Piston	5
7	9910-1040070	Connecting pin	5
8	9910-1040270 9910-1840110	Snap ring Connecting rod	10 5
10	9910-1500181	Retaining ring	2
11	9910-820670	M10x16 Bolt	4
12	9910-1400140	Flange	1
13	9910-1400110	Support washer	1
14 15	9910-1400150 9910-650200	Seal Needle bearing	1
16	9910-180030	M8x20 Bolt	8
17	9910-1400040	Flange	1
18	9910-1400320	Crankshaft	1
19	9910-1400090	Spacer	1
20	9910-161050 9910-1409010	Retainer ring	1
21	9910-1409010	Bearing Retainer ring	1
23	9910-1500470	Shield	1
24	9910-1400030	Flange	1
25	9910-1040060	O-ring	3
26	9910-160740	Seal ring	1
27 28	9910-1500290 9910-1500310	Bearing Spacer	2
29	9910-1300310	Shaft	1
30	9910-620030	O-ring	10
31	9910-1040551	Head (DX)	2
31	9910-1040552	Head (SX)	3
32	9910-1409050 9910-540361	Valve assembly	10
33 34	9910-540361	O-ring Valve retainer	10 5
35	9910-620610	M8x30 Bolt	10
36	9910-1400260	M12x70 Bolt	16
37	9910-1500240	M12x60 Bolt	4
38	9910-770571	O-ring	10
39 40	9910-320360 9910-1800320	M8x22 Bolt Mount	2 1
41	9910-1040470	Plug	2
42	9910-640070	O-ring	1
43	9910-540360	O-ring	1
44	9910-1800280	Pulsation damper body	1
45 46	9910-1800300 9910-1800270	Diaphragm Pulsation damper cap	1 1
47	9910-650542	O-ring	1
48	9910-380241	Washer	2
49	9910-1800350	Air valve	1
50	9910-KIT1538	Pulsation damper assembly	1
51 52	9910-770070 9910-1040050	Plug Oil seal	1 1
53	2406-0023	Plug	5
54	9910-390180	O-ring	2
55	9910-850740	Threaded adapter (outlet)	1
56	9910-540290	M8x25 Bolt	18
57 58	9910-1343510 9910-1840140	M6x14 Bolt Manifold	3 1
59	9910-1400050	Right base	1
60	9910-1400060	Left base	1
61	9910-110130	Hose barb 1/2"	2
62	9910-130491	Outlet ball valve w/o barb	1
63 64	9910-1840130 9910-740290	Pump body O-ring	1 3
04	3310-140280	U-TITING	J

REF. NO.	PART NUMBER	DESCRIPTION	QTY. REQ.D.
65	9910-680350	M8x35 Bolt	2
66	9910-680031	Oil reservoir	1 1
67	9910-1800060	Black cap	1 1
68	9910-680040	Oil breather cap	1
69	9910-540530	Threaded adapter	1
70	9910-250310	O-ring	2
71	9910-540540	Hose barb nut	1
72	9910-540550	Hose barb 1-1/2"	1
73	9910-1500320	Spacer	2
74	9910-1500170	Bearing	2
75	9910-881710	Washer	3
76	9910-851360	O-ring	1
77	9910-1400290	O-ring	1
78	9910-390210	O-ring	1
79	9910-130492	Outlet ball valve w/barb	1
80	9910-650560	Dampener o-ring	1
81	9910-1500100	Spacer	1 1
82	9910-1500150	Spacer	2
83	9910-1400011	Pump body	1
84	9910-1400280	Manifold	1 1
85	9910-1800311	Plate	1

Ref. No.	Description	Tightening	g Torque
		In. Lbs.	Nm
1	Bolt	304.8	34.3
11	Bolt	171.4	19.6
16	Bolt	171.4	19.6
35	Bolt	171.4	19.6
36	Bolt	435.5	49.0
37	Bolt	435.5	49.0
39	Bolt	171.4	19.6
53	Plug	171.4	19.6
56	Bolt	171.4	19.6
57	Bolt	171.4	19.6
65	Bolt	87.5	9.8







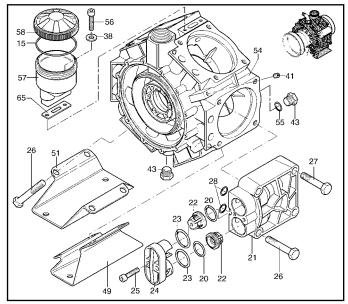
9910-KIT2024 Valve Kit		
Ref. No. Qty.		
30 32 33	10 10 10	

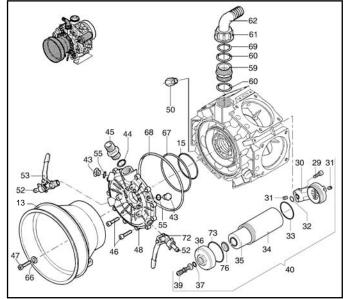


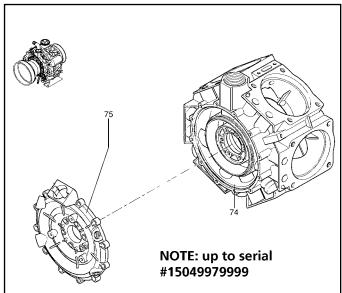
9910-KIT2347 O-Ring Kit		
Ref. No.	Qty.	
25	3	
30	10	
33	10	
38	10	
42	1	
43	1	
54	2	
64	3	
70	2	
76	1	
77	1	
78	1	

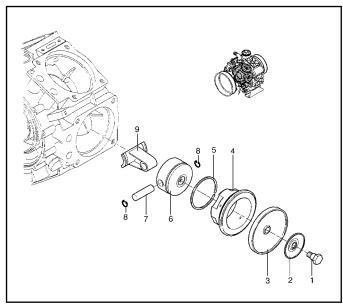
NOTE: When ordering parts, give QUANTITY, PART NUMBER, DESCRIPTION, and COMPLETE PUMP MODEL NUMBER. Reference numbers are used ONLY to identify parts in the drawing and are NOT to be used as order numbers.

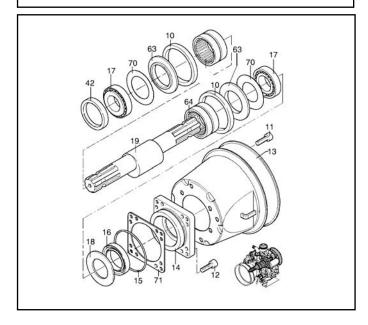
# Parts Illustrations for Model 9910-D1516

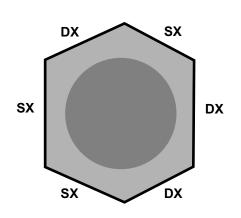












NOTE: Head setup from Valve Cap side

Form L-1383 (12/11, Rev. B)

# Parts List for Model 9910-D1516

REF.   PART NO. NUMBER   DESCRIPTION   REQ D.				
1         9910-580360         Retaining bolt         6           2         9910-1040080         Diaphragm, Desmopan (Std.)         6           3A         9910-1040081         Diaphragm, Buna-N (Opt.)         6           3B         9910-104008T         Diaphragm, Buna-N with Teflon Coating (Opt.)         6           4         9910-1500080         Piston sieeve         6           5         9910-650190         Piston ring         6           6         9910-1040270         Piston ring         6           7         9910-1040270         Snap ring         12           9         9910-1500180         Connecting rod         6           10         9910-1500181         Retaining ring         2           11         9910-820670         M10×16 Bolt         4           12         9910-180030         M8x20 Bolt         8           13         9910-140030         Piston         6           14         9910-140030         Nexe         Bolt         1           15         9910-140030         Nexe         Bolt         1           16         9910-140030         Crains         1         1           17         9910-160740         Oil seal	1		DESCRIPTION	
2         9910-1040180         Diaphragm, Desmopan (Std.)         6           3A         9910-1040081         Diaphragm, Buna-N (Opt.)         6           3B         9910-104008T         Diaphragm, Buna-N with Teflon Coating (Opt.)         6           4         9910-1500080         Piston sleeve         6           5         9910-650190         Piston ring         6           6         9910-1040120         Piston ring         6           7         9910-1040270         Snap ring         12           9         9910-1500160         Connecting rod         6           10         9910-1500181         Retaining ring         2           11         9910-80030         M8x20 Bolt         8           13         9910-1500470         Shield         1           14         9910-1600470         Shield         1           15         9910-1600400         O-ring         3           16         9910-160740         Oil seal         1           17         9910-160030         Recapana         2           18         9910-1400310         Crankshaft         1           20         9910-160030         O-ring         3           21 <td></td> <td></td> <td></td> <td></td>				
3         9910-1040080         Diaphragm, Desmopan (Std.)         6           3A         9910-1040081         Diaphragm, Buna-N (Opt.)         6           3B         9910-1040081         Diaphragm, Buna-N with Teflon Coating (Opt.)         6           4         9910-1500080         Piston sleeve         6           5         9910-1640120         Piston ining         6           6         9910-1040270         Snap ring         12           9         9910-1500160         Connecting rod         6           10         9910-1500181         Retaining ring         2           11         9910-260670         M10x16 Bolt         4           12         9910-180030         M8x20 Bolt         8           13         9910-1400303         Flange         1           14         9910-1400030         Flange         1           15         9910-140030         Plange         1           16         9910-140060         O-ring         3           16         9910-140070         Spacer         1           19         9910-1400310         Spacer         1           19         9910-1400310         Crankshaft         1           20	1			
3A   9910-104008T   Diaphragm, Buna-N (Opt.)   6   B   9910-104008T   Diaphragm, Buna-N with Teflon Coating (Opt.)   4   9910-1500080   Piston sleeve   6   6   9910-1650190   Piston ring   6   6   9910-1040120   Piston ring   6   6   9910-1040070   Snap ring   12   9910-1500160   Connecting pin   6   10   9910-1500160   Connecting rod   6   10   9910-1500181   Retaining ring   2   9910-1500181   Retaining ring   2   9910-1500181   Retaining ring   2   9910-1500470   Shield   1   9910-1500470   Shield   1   9910-1500470   Shield   1   9910-1500470   Shield   1   9910-1500290   Flange   1   1   9910-1500290   Bearing   2   2   9910-1500290   Bearing   2   2   9910-1500290   Bearing   2   2   9910-160030   O-ring   3   3   9910-1500310   Crankshaft   1   20   9910-620030   O-ring   12   2   9910-1040551   Head (DX)   3   3   9910-540381   O-ring   12   2   9910-1300390   Valve assembly   12   2   9910-1500230   M12x65 Bolt   20   9910-620610   M8x30 Bolt   12   2   9910-1500230   M12x65 Bolt   20   9910-640070   O-ring   12   2   9910-1500230   M12x65 Bolt   20   9910-640070   O-ring   1   2   2   9910-1800320   M12x65 Bolt   20   9910-1800320   M3x22 Bolt   2   2   9910-1800320   M3x22 Bolt   2   2   9910-1800320   M3x22 Bolt   2   2   9910-1800320   M3x35 Bolt   2   2   9910-1800320   Damper body   1   3   9910-1800320   Damper body   1   3   9910-1800320   Damper body   1   4   9910-770070   Plug   1   4   9910-770070   Plug   1   4   9910-7907070   Plug   1   4   9910-7907070   Plug   1   4   9910-7907070   Plug   1   4   9910-7907070   Plug   1   4   9910-1800350   Plug   2   3   9910-1800350   Plug   2   3   9910-1800350   Plug   1   5   9910-1800300   Diaphragm   1   5   9910-1800300   Diaphragm	1			_
3B				
4         9910-1500080         Piston sleeve         6           5         9910-1500080         Piston ring         6           6         9910-1040120         Piston         6           7         9910-1040070         Connecting pin         6           8         9910-1500160         Connecting rod         6           10         9910-1500161         Connecting ring         2           11         9910-820670         M10x16 Bolt         4           12         9910-180030         M8x20 Bolt         8           13         9910-1500470         Shield         1           14         9910-1400060         O-ring         3           15         9910-1600740         Oil seal         1           17         9910-1500230         Bearing         2           18         9910-1500230         Spacer         1           19         9910-1400310         Crankshaft         1           20         9910-620030         O-ring         12           21         9910-1400552         Head (DX)         3           21         9910-1400552         Head (SX)         3           22         9910-130050         Valve retainer <td></td> <td></td> <td></td> <td></td>				
4         9910-1500080         Piston sleeve         6           5         9910-1650180         Piston ring         6           6         9910-1040070         Piston         6           7         9910-1040070         Connecting pin         6           8         9910-1500181         Retaining ring         12           9         9910-1500181         Retaining ring         2           11         9910-180030         M8x20 Bolt         8           13         9910-180030         M8x20 Bolt         8           13         9910-1400030         Flange         1           14         9910-140030         Flange         1           15         9910-1500740         Oil seal         1           16         9910-1500310         Spacer         1           19         9910-1500310         Spacer         1           19         9910-1400351         Head (DX)         3           21         9910-1409050         Valve assembly         12           22         9910-1409050         Valve setainer         6           25         9910-1500230         M12x65 Bolt         20           27         9910-1500230         M12x6	""	00.0.000.		· ·
6         9910-1040120         Piston         6           7         9910-1040270         Snap ring         12           9         9910-1500160         Connecting rod         6           10         9910-1500181         Retaining ring         2           11         9910-820670         M10x16 Bolt         4           12         9910-180030         M8x20 Bolt         8           13         9910-1400060         Pinge         1           14         9910-1400060         O-ring         3           15         9910-160740         Oil seal         1           17         9910-1500290         Bearing         2           18         9910-1500210         Spacer         1           19         9910-160030         O-ring         12           21         9910-1400310         Crankshaft         1           20         9910-62030         O-ring         12           21         9910-140955         Head (DX)         3           22         9910-140955         Head (SX)         3           23         9910-1500230         M12x65 Bolt         20           24         9910-1500230         M12x65 Bolt         20	4	9910-1500080	• • • • • • • • • • • • • • • • • • • •	6
7         9910-1040070         Connecting pin         6           8         9910-1500160         Connecting rod         6           10         9910-1500181         Retaining ring         2           11         9910-820670         M10x16 Bolt         4           12         9910-180030         M8x20 Bolt         8           13         9910-1500470         Shield         1           14         9910-1400030         Flange         1           15         9910-1400740         Oil seal         1           17         9910-1500290         Bearing         2           18         9910-1500310         Spacer         1           19         9910-1400310         Crankshaft         1           20         9910-620030         O-ring         12           21         9910-1409551         Head (DX)         3           21         9910-1409552         Head (SX)         3           22         9910-14090550         Valve assembly         12           23         9910-540361         O-ring         12           24         9910-1300190         Valve retainer         6           6         9910-1500240         M12x60 Bol	5	9910-650190	Piston ring	6
8         9910-1040270         Snap ring         12           9         9910-1500180         Connecting rod         6           10         9910-1500181         Retaining ring         2           11         9910-820670         M10x16 Bolt         4           12         9910-180030         M8x20 Bolt         8           13         9910-1500470         Shield         1           14         9910-140030         Flange         1           15         9910-160740         Oil seal         1           17         9910-1500290         Bearing         2           18         9910-1500310         Spacer         1           19         9910-1400310         Spacer         1           21         9910-140551         Head (DX)         3           21         9910-140552         Head (SX)         3           22         9910-400550         Valve assembly         12           23         9910-540361         O-ring         12           24         9910-1500230         M12x65 Bolt         20           27         9910-1500230         M12x65 Bolt         20           27         9910-1800300         M8x22 Bolt	6	9910-1040120	Piston	6
9         9910-1500160         Connecting rod         6           10         9910-1500181         Retaining ring         2           11         9910-820670         M10x16 Bolt         4           12         9910-180030         M8x20 Bolt         8           13         9910-1500470         Shield         1           14         9910-140030         Flange         1           15         9910-1400740         Oil seal         1           16         9910-1500290         Bearing         2           18         9910-1500310         Spacer         1           19         9910-1400310         Spacer         1           19         9910-1400551         Head (DX)         3           21         9910-1409551         Head (SX)         3           21         9910-1409551         Head (SX)         3           22         9910-440950         Valve assembly         12           23         9910-540361         O-ring         12           24         9910-1300190         Walve retainer         6           25         9910-52030         M12x65 Bolt         20           27         9910-1500240         M8x30 Bolt	7	9910-1040070	Connecting pin	6
10         9910-1500181         Retaining ring         2           11         9910-820670         M10x16 Bolt         4           12         9910-180030         M8x20 Bolt         8           13         9910-1500470         Shield         1           14         9910-140060         O-ring         3           15         9910-160740         Oil seal         1           17         9910-1500310         Spacer         1           18         9910-1400310         Spacer         1           20         9910-620030         O-ring         12           21         9910-1400551         Head (DX)         3           21         9910-1040552         Head (DX)         3           21         9910-1409050         Valve assembly         12           23         9910-540361         O-ring         12           24         9910-1500230         M12x65 Bolt         20           25         9910-620610         M8x30 Bolt         12           26         9910-1500230         M12x60 Bolt         4           28         9910-750230         M12x60 Bolt         4           29         9910-320360         M8x22 Bolt	8			12
11         9910-820670         M10x16 Bolt         4           12         9910-180030         M8x20 Bolt         8           13         9910-1500470         Shield         1           14         9910-1400030         Flange         1           15         9910-160740         Oil seal         1           17         9910-1500290         Bearing         2           18         9910-1500310         Spacer         1           19         9910-1400310         Spacer         1           20         9910-620030         O-ring         12           21         9910-1040551         Head (DX)         3           21         9910-1409552         Head (SX)         3           22         9910-1409550         Valve assembly         12           23         9910-540361         O-ring         12           24         9910-1300190         Valve retainer         6           25         9910-520360         M8x30 Bolt         12           26         9910-1500230         M12x65 Bolt         20           27         9910-320360         M8x22 Bolt         2           30         9910-1800320         Mount         1	1		, and the second	
12         9910-180030         M8x20 Bolt         8           13         9910-1500470         Shield         1           14         9910-1400060         O-ring         3           15         9910-160740         Oil seal         1           16         9910-1500290         Bearing         2           17         9910-1500310         Spacer         1           19         9910-1400310         Spacer         1           20         9910-620030         O-ring         12           21         9910-1040551         Head (DX)         3           21         9910-1409050         Valve assembly         12           23         9910-540361         O-ring         12           24         9910-1300190         Valve retainer         6           25         9910-620610         M8x30 Bolt         12           26         9910-1500220         M12x65 Bolt         20           27         9910-1500230         M12x65 Bolt         20           27         9910-1800320         M8x22 Bolt         2           30         9910-1800320         Mount         1           31         9910-540360         O-ring         1<	1			
13         9910-1500470         Shield         1           14         9910-1400030         Flange         1           15         9910-160740         O-ring         3           16         9910-1500290         Bearing         2           17         9910-1500310         Spacer         1           19         9910-1400310         Crankshaft         1           20         9910-620030         O-ring         12           21         9910-1040551         Head (DX)         3           21         9910-1409551         Head (DX)         3           21         9910-1409552         Head (SX)         3           22         9910-1409550         Valve assembly         12           23         9910-540361         O-ring         12           24         9910-1300190         Valve retainer         6           25         9910-620610         M8x30 Bolt         12           26         9910-1500230         M12x60 Bolt         2           27         9910-1500230         M2x60 Bolt         4           28         9910-1404070         O-ring         1           30         9910-1800300         M8x22 Bolt <t< td=""><td></td><td></td><td></td><td></td></t<>				
14         9910-1400030         Flange         1           15         9910-160740         Oil seal         1           17         9910-1500290         Bearing         2           18         9910-1500310         Spacer         1           19         9910-1400310         Crankshaft         1           20         9910-620030         O-ring         12           21         9910-1040551         Head (DX)         3           21         9910-1409050         Valve assembly         12           23         9910-540361         O-ring         12           24         9910-1300190         Valve retainer         6           25         9910-620610         M8x30 Bolt         12           26         9910-1500230         M12x60 Bolt         2           27         9910-1500240         M12x60 Bolt         4           28         9910-750571         O-ring         12           29         9910-320360         M8x22 Bolt         2           30         9910-1800320         Mount         1           31         9910-180070         O-ring         1           32         9910-840360         O-ring         1 <td>1</td> <td></td> <td></td> <td></td>	1			
15         9910-1040060         O-ring         3           16         9910-160740         Oil seal         1           17         9910-1500290         Bearing         2           18         9910-1500310         Spacer         1           19         9910-1400310         Crankshaft         1           20         9910-620030         O-ring         12           21         9910-1040551         Head (DX)         3           21         9910-1409050         Valve assembly         12           23         9910-540361         O-ring         12           24         9910-1300190         Valve retainer         6           25         9910-620610         M8x30 Bolt         12           26         9910-1500230         M12x65 Bolt         20           27         9910-1500230         M12x60 Bolt         4           28         9910-770571         O-ring         12           29         9910-320360         M8x22 Bolt         2           30         9910-1800320         Mount         1           31         9910-1800300         O-ring         1           32         9910-440360         O-ring         1 </td <td>1</td> <td></td> <td></td> <td></td>	1			
16         9910-160740         Oil seal         1           17         9910-1500290         Bearing         2           18         9910-1500310         Spacer         1           19         9910-1400310         Crankshaft         1           20         9910-620030         O-ring         12           21         9910-1040551         Head (DX)         3           21         9910-1409050         Valve assembly         12           23         9910-540361         O-ring         12           24         9910-1300190         Valve assembly         12           25         9910-620610         M8x30 Bolt         12           26         9910-1500240         M12x65 Bolt         20           27         9910-1500240         M12x60 Bolt         4           28         9910-770571         O-ring         12           29         9910-320360         M8x22 Bolt         2           30         9910-1800320         Mount         1           31         9910-640070         O-ring         1           33         9910-1800320         Damper body         1           35         9910-1800320         Damper body				
17         9910-1500290         Bearing         2           18         9910-1500310         Spacer         1           19         9910-1400310         Crankshaft         1           20         9910-620030         O-ring         12           21         9910-1040551         Head (DX)         3           21         9910-1409050         Valve assembly         12           23         9910-540361         O-ring         12           24         9910-1300190         Valve retainer         6           25         9910-620610         M8x30 Bolt         12           26         9910-1500230         M12x60 Bolt         2           27         9910-1500230         M12x60 Bolt         4           28         9910-750571         O-ring         12           29         9910-320360         M8x22 Bolt         2           30         9910-1800320         Mount         1           31         9910-1800320         Mount         1           32         9910-640070         O-ring         1           34         9910-1800300         O-ring         1           35         9910-1800200         Damper body         1	1			
18         9910-1500310         Spacer         1           19         9910-1400310         Crankshaft         1           20         9910-620030         O-ring         12           21         9910-1040551         Head (DX)         3           21         9910-1409050         Valve assembly         12           23         9910-540361         O-ring         12           24         9910-1300190         Valve retainer         6           25         9910-620610         M8x30 Bolt         12           26         9910-1500230         M12x65 Bolt         20           27         9910-1500240         M12x60 Bolt         4           28         9910-770571         O-ring         12           29         9910-320360         M8x22 Bolt         2           30         9910-1800320         Mount         1           31         9910-1404070         O-ring         1           32         9910-640070         O-ring         1           34         9910-1800270         Cap         1           35         9910-1800270         Cap         1           36         9910-1800270         Cap         1 <td>1</td> <td></td> <td></td> <td></td>	1			
19         9910-1400310         Crankshaft         1           20         9910-620030         O-ring         12           21         9910-10405551         Head (DX)         3           21         9910-1409050         Valve assembly         12           22         9910-540361         O-ring         12           23         9910-540361         O-ring         12           24         9910-1300190         Valve retainer         6           25         9910-620610         M8x30 Bolt         12           26         9910-1500240         M12x60 Bolt         20           27         9910-1500240         M12x60 Bolt         4           28         9910-770571         O-ring         12           29         9910-320360         M8x22 Bolt         2           30         9910-1800320         Mount         1           31         9910-1404070         O-ring         1           32         9910-540360         O-ring         1           34         9910-1800280         Damper body         1           35         9910-1800280         Damper body         1           36         9910-802240         O-ring				
20         9910-620030         O-ring         12           21         9910-1040551         Head (DX)         3           21         9910-1040552         Head (SX)         3           22         9910-1409050         Valve assembly         12           23         9910-540361         O-ring         12           24         9910-1300190         Valve retainer         6           25         9910-620610         M8x30 Bolt         12           26         9910-1500230         M12x65 Bolt         20           27         9910-1500240         M12x60 Bolt         4           28         9910-770571         O-ring         12           29         9910-320360         M8x22 Bolt         2           30         9910-1800320         Mount         1           31         9910-1404070         O-ring         1           32         9910-640070         O-ring         1           34         9910-1800270         Cap         1           36         9910-1800270         Cap         1           37         9910-650542         O-ring         1           39         9910-1800350         Air valve         1	1			-
21         9910-1040551         Head (DX)         3           21         9910-1409050         Valve assembly         12           23         9910-540361         O-ring         12           24         9910-1300190         Valve retainer         6           25         9910-620610         M8x30 Bolt         12           26         9910-1500230         M12x65 Bolt         20           27         9910-1500240         M12x60 Bolt         4           28         9910-770571         O-ring         12           29         9910-320360         M8x22 Bolt         2           30         9910-1800320         Mount         1           31         9910-1800320         Mount         1           31         9910-540360         O-ring         1           32         9910-640070         O-ring         1           34         9910-1800280         Damper body         1           35         9910-1800300         Diaphragm         1           36         9910-1800270         Cap         1           37         9910-650542         O-ring         1           40         9910-77077         Plug         1				
21         9910-1040552         Head (SX)         3           22         9910-1409050         Valve assembly         12           23         9910-540361         O-ring         12           24         9910-1300190         Valve retainer         6           25         9910-620610         M8x30 Bolt         12           26         9910-1500230         M12x65 Bolt         20           27         9910-1500240         M12x60 Bolt         4           28         9910-770571         O-ring         12           29         9910-320360         M8x22 Bolt         2           30         9910-1800320         Mount         1           31         9910-1400470         Plug         2           32         9910-64070         O-ring         1           34         9910-1800280         Damper body         1           35         9910-1800300         Diaphragm         1           36         9910-1800300         Diaphragm         1           38         9910-380241         Washer         2           39         9910-1800350         Air valve         1           40         9910-KIT1538         Pulsation damper assemb				
22         9910-1409050         Valve assembly         12           23         9910-540361         O-ring         12           24         9910-1300190         Valve retainer         6           25         9910-620610         M8x30 Bolt         12           26         9910-1500240         M12x65 Bolt         20           27         9910-1500240         M12x60 Bolt         4           28         9910-770571         O-ring         12           29         9910-320360         M8x22 Bolt         2           30         9910-1800320         Mount         1           31         9910-1400470         Plug         2           32         9910-640070         O-ring         1           34         9910-1800280         Damper body         1           35         9910-1800300         Diaphragm         1           36         9910-1800300         Diaphragm         1           36         9910-1800300         Diaphragm         1           38         9910-1800350         Air valve         1           39         9910-1800350         Air valve         1           40         9910-KIT1538         Pulsation damper a	1			
23         9910-540361         O-ring         12           24         9910-1300190         Valve retainer         6           25         9910-620610         M8x30 Bolt         12           26         9910-1500230         M12x65 Bolt         20           27         9910-1500240         M12x60 Bolt         4           28         9910-770571         O-ring         12           29         9910-320360         M8x22 Bolt         2           30         9910-1800320         Mount         1           31         9910-1404070         Plug         2           32         9910-640070         O-ring         1           34         9910-1800360         O-ring         1           35         9910-1800270         Cap         1           36         9910-1800270         Cap         1           37         9910-650542         O-ring         1           38         9910-1800350         Air valve         1           40         9910-KIT1538         Pulsation damper assembly         1           41         9910-70070         Plug         1           42         9910-1800350         Plug         2 <td>1</td> <td></td> <td></td> <td></td>	1			
25         9910-620610         M8x30 Bolt         12           26         9910-1500230         M12x65 Bolt         20           27         9910-1500240         M12x60 Bolt         4           28         9910-770571         O-ring         12           29         9910-320360         M8x22 Bolt         2           30         9910-1800320         Mount         1           31         9910-1040470         Plug         2           32         9910-640070         O-ring         1           34         9910-1800280         Damper body         1           35         9910-1800280         Damper body         1           36         9910-1800300         Diaphragm         1           36         9910-1800270         Cap         1           37         9910-650542         O-ring         1           38         9910-1800350         Air valve         1           40         9910-KIT1538         Pulsation damper assembly         1           41         9910-770070         Plug         1           42         9910-19040050         Oil seal         1           43         9910-880530         Plug         2 </td <td>23</td> <td>9910-540361</td> <td>O-ring</td> <td>12</td>	23	9910-540361	O-ring	12
26         9910-1500230         M12x65 Bolt         20           27         9910-1500240         M12x60 Bolt         4           28         9910-770571         O-ring         12           29         9910-320360         M8x22 Bolt         2           30         9910-1800320         Mount         1           31         9910-1040470         Plug         2           32         9910-640070         O-ring         1           33         9910-540360         O-ring         1           34         9910-1800280         Damper body         1           35         9910-1800270         Cap         1           36         9910-1800270         Cap         1           37         9910-650542         O-ring         1           38         9910-380241         Washer         2           39         9910-1800350         Air valve         1           40         9910-1800350         Air valve         1           41         9910-770070         Plug         1           42         9910-180050         Oil seal         1           43         9910-850740         Threaded adapter         1	24	9910-1300190	Valve retainer	6
27         9910-1500240         M12x60 Bolt         4           28         9910-770571         O-ring         12           29         9910-320360         M8x22 Bolt         2           30         9910-1800320         Mount         1           31         9910-1404070         Plug         2           32         9910-640070         O-ring         1           34         9910-1800280         Damper body         1           35         9910-1800270         Cap         1           36         9910-1800270         Cap         1           37         9910-650542         O-ring         1           38         9910-380241         Washer         2           39         9910-1800350         Air valve         1           40         9910-KIT1538         Pulsation damper assembly         1           41         9910-770070         Plug         1           42         9910-180050         Oil seal         1           43         9910-880530         Plug         2           44         9910-390180         O-ring         1           45         9910-850740         Threaded adapter         1	25	9910-620610	M8x30 Bolt	
28         9910-770571         O-ring         12           29         9910-320360         M8x22 Bolt         2           30         9910-1800320         Mount         1           31         9910-1400470         Plug         2           32         9910-640070         O-ring         1           33         9910-540360         O-ring         1           34         9910-1800280         Damper body         1           35         9910-1800300         Diaphragm         1           36         9910-1800270         Cap         1           37         9910-650542         O-ring         1           38         9910-380241         Washer         2           39         9910-1800350         Air valve         1           40         9910-KIT1538         Pulsation damper assembly         1           41         9910-770070         Plug         1           42         9910-1040050         Oil seal         1           43         9910-880530         Plug         2           44         9910-390180         O-ring         1           45         9910-540290         M8x25 Bolt         18 <t< td=""><td>26</td><td>9910-1500230</td><td>M12x65 Bolt</td><td>20</td></t<>	26	9910-1500230	M12x65 Bolt	20
29         9910-320360         M8x22 Bolt         2           30         9910-1800320         Mount         1           31         9910-1040470         Plug         2           32         9910-640070         O-ring         1           33         9910-540360         O-ring         1           34         9910-1800280         Damper body         1           35         9910-1800300         Diaphragm         1           36         9910-1800270         Cap         1           37         9910-650542         O-ring         1           38         9910-380241         Washer         2           39         9910-1800350         Air valve         1           40         9910-KIT1538         Pulsation damper assembly         1           41         9910-770070         Plug         1           42         9910-1040050         Oil seal         1           43         9910-880530         Plug         2           44         9910-390180         O-ring         1           45         9910-850740         M8x25 Bolt         18           47         9910-1343510         M6x14 Bolt         3	27	9910-1500240	M12x60 Bolt	
30         9910-1800320         Mount         1           31         9910-1040470         Plug         2           32         9910-640070         O-ring         1           33         9910-540360         O-ring         1           34         9910-1800280         Damper body         1           35         9910-1800300         Diaphragm         1           36         9910-1800270         Cap         1           37         9910-650542         O-ring         1           38         9910-380241         Washer         2           39         9910-1800350         Air valve         1           40         9910-1810350         Air valve         1           41         9910-770070         Plug         1           41         9910-70070         Plug         1           42         9910-1840050         Oil seal         1           43         9910-880530         Plug         2           44         9910-390180         O-ring         1           45         9910-850740         Threaded adapter         1           46         9910-540290         M8x25 Bolt         18 <td< td=""><td></td><td></td><td></td><td></td></td<>				
31         9910-1040470         Plug         2           32         9910-640070         O-ring         1           33         9910-540360         O-ring         1           34         9910-1800280         Damper body         1           35         9910-1800300         Diaphragm         1           36         9910-1800270         Cap         1           37         9910-650542         O-ring         1           38         9910-380241         Washer         2           39         9910-1800350         Air valve         1           40         9910-KIT1538         Pulsation damper assembly         1           41         9910-770070         Plug         1           42         9910-140050         Oil seal         1           43         9910-880530         Plug         2           44         9910-390180         O-ring         1           45         9910-850740         Threaded adapter         1           46         9910-850740         M8x25 Bolt         18           47         9910-1343510         M6x14 Bolt         3           48         9910-1500040         Manifold         1	1			
32         9910-640070         O-ring         1           33         9910-540360         O-ring         1           34         9910-1800280         Damper body         1           35         9910-1800300         Diaphragm         1           36         9910-1800270         Cap         1           37         9910-650542         O-ring         1           38         9910-380241         Washer         2           39         9910-1800350         Air valve         1           40         9910-KIT1538         Pulsation damper assembly         1           41         9910-770070         Plug         1           42         9910-1040050         Oil seal         1           43         9910-880530         Plug         2           44         9910-390180         O-ring         1           45         9910-850740         Threaded adapter         1           46         9910-540290         M8x25 Bolt         18           47         9910-1343510         M6x14 Bolt         3           48         9910-180040         Right base         1           50         2406-0023         Plug         1     <				
33         9910-540360         O-ring         1           34         9910-1800280         Damper body         1           35         9910-1800300         Diaphragm         1           36         9910-1800270         Cap         1           37         9910-650542         O-ring         1           38         9910-380241         Washer         2           39         9910-1800350         Air valve         1           40         9910-KIT1538         Pulsation damper assembly         1           41         9910-770070         Plug         1           42         9910-1040050         Oil seal         1           43         9910-880530         Plug         2           44         9910-390180         O-ring         1           45         9910-850740         Threaded adapter         1           46         9910-540290         M8x25 Bolt         18           47         9910-1343510         M6x14 Bolt         3           48         9910-1840140         Manifold         1           49         9910-1500040         Right base         1           50         2406-0023         Plug         1			•	
34         9910-1800280         Damper body         1           35         9910-1800300         Diaphragm         1           36         9910-1800270         Cap         1           37         9910-650542         O-ring         1           38         9910-380241         Washer         2           39         9910-1800350         Air valve         1           40         9910-KIT1538         Pulsation damper assembly         1           41         9910-770070         Plug         1           42         9910-1040050         Oil seal         1           43         9910-880530         Plug         2           44         9910-390180         O-ring         1           45         9910-850740         Threaded adapter         1           46         9910-540290         M8x25 Bolt         18           47         9910-1343510         M6x14 Bolt         3           48         9910-1840140         Manifold         1           49         9910-1500040         Right base         1           50         2406-0023         Plug         1           51         9910-1500050         Left base         1 <td>1</td> <td></td> <td>· ·</td> <td></td>	1		· ·	
35         9910-1800300         Diaphragm         1           36         9910-1800270         Cap         1           37         9910-650542         O-ring         1           38         9910-380241         Washer         2           39         9910-1800350         Air valve         1           40         9910-KIT1538         Pulsation damper assembly         1           41         9910-770070         Plug         1           42         9910-1040050         Oil seal         1           43         9910-880530         Plug         2           44         9910-390180         O-ring         1           45         9910-850740         Threaded adapter         1           46         9910-540290         M8x25 Bolt         18           47         9910-1343510         M6x14 Bolt         3           48         9910-1840140         Manifold         1           49         9910-1500040         Right base         1           50         2406-0023         Plug         1           51         9910-1500050         Left base         1           52         9910-110130         Hose barb 1/2"         2<			•	
36         9910-1800270         Cap         1           37         9910-650542         O-ring         1           38         9910-380241         Washer         2           39         9910-1800350         Air valve         1           40         9910-KIT1538         Pulsation damper assembly         1           41         9910-770070         Plug         1           42         9910-1040050         Oil seal         1           43         9910-880530         Plug         2           44         9910-390180         O-ring         1           45         9910-850740         Threaded adapter         1           46         9910-540290         M8x25 Bolt         18           47         9910-1343510         M6x14 Bolt         3           48         9910-1840140         Manifold         1           49         9910-1500040         Right base         1           50         2406-0023         Plug         1           51         9910-1500050         Left base         1           52         9910-110130         Hose barb 1/2"         2           53         9910-130491         Outlet ball valve w/o barb <td></td> <td></td> <td></td> <td></td>				
37         9910-650542         O-ring         1           38         9910-380241         Washer         2           39         9910-1800350         Air valve         1           40         9910-KIT1538         Pulsation damper assembly         1           41         9910-770070         Plug         1           42         9910-1040050         Oil seal         1           43         9910-880530         Plug         2           44         9910-390180         O-ring         1           45         9910-850740         Threaded adapter         1           46         9910-540290         M8x25 Bolt         18           47         9910-1343510         M6x14 Bolt         3           48         9910-1840140         Manifold         1           49         9910-1500040         Right base         1           50         2406-0023         Plug         1           51         9910-1500050         Left base         1           52         9910-110130         Hose barb 1/2"         2           53         9910-130491         Outlet ball valve w/o barb         1           54         9910-740290         O-ring </td <td>1</td> <td></td> <td>, ,</td> <td></td>	1		, ,	
38         9910-380241         Washer         2           39         9910-1800350         Air valve         1           40         9910-KIT1538         Pulsation damper assembly         1           41         9910-770070         Plug         1           42         9910-1040050         Oil seal         1           43         9910-880530         Plug         2           44         9910-390180         O-ring         1           45         9910-850740         Threaded adapter         1           46         9910-540290         M8x25 Bolt         18           47         9910-1343510         M6x14 Bolt         3           48         9910-1840140         Manifold         1           49         9910-1500040         Right base         1           50         2406-0023         Plug         1           51         9910-1500050         Left base         1           52         9910-110130         Hose barb 1/2"         2           53         9910-130491         Outlet ball valve w/o barb         1           54         9910-740290         O-ring         3           56         9910-680350         M8x35 Bo			•	
39         9910-1800350         Air valve         1           40         9910-KIT1538         Pulsation damper assembly         1           41         9910-770070         Plug         1           42         9910-1040050         Oil seal         1           43         9910-880530         Plug         2           44         9910-390180         O-ring         1           45         9910-850740         Threaded adapter         1           46         9910-540290         M8x25 Bolt         18           47         9910-1343510         M6x14 Bolt         3           48         9910-1840140         Manifold         1           49         9910-1500040         Right base         1           50         2406-0023         Plug         1           51         9910-1500050         Left base         1           52         9910-110130         Hose barb 1/2"         2           53         9910-130491         Outlet ball valve w/o barb         1           54         9910-1500480         Pump body         1           55         9910-740290         O-ring         3           56         9910-680350         M8x3	38	9910-380241	0	2
41         9910-770070         Plug         1           42         9910-1040050         Oil seal         1           43         9910-880530         Plug         2           44         9910-390180         O-ring         1           45         9910-850740         Threaded adapter         1           46         9910-540290         M8x25 Bolt         18           47         9910-1343510         M6x14 Bolt         3           48         9910-1840140         Manifold         1           49         9910-1500040         Right base         1           50         2406-0023         Plug         1           51         9910-1500050         Left base         1           52         9910-110130         Hose barb 1/2"         2           53         9910-130491         Outlet ball valve w/o barb         1           54         9910-1500480         Pump body         1           55         9910-740290         O-ring         3           56         9910-680350         M8x35 Bolt         2           57         9910-750030         Oil reservoir         1				
42     9910-1040050     Oil seal     1       43     9910-880530     Plug     2       44     9910-390180     O-ring     1       45     9910-850740     Threaded adapter     1       46     9910-540290     M8x25 Bolt     18       47     9910-1343510     M6x14 Bolt     3       48     9910-1840140     Manifold     1       49     9910-1500040     Right base     1       50     2406-0023     Plug     1       51     9910-1500050     Left base     1       52     9910-110130     Hose barb 1/2"     2       53     9910-130491     Outlet ball valve w/o barb     1       54     9910-1500480     Pump body     1       55     9910-740290     O-ring     3       56     9910-680350     M8x35 Bolt     2       57     9910-750030     Oil reservoir     1	40	991 <mark>0-KIT1538</mark>	Pulsation damper assembly	1
43         9910-880530         Plug         2           44         9910-390180         O-ring         1           45         9910-850740         Threaded adapter         1           46         9910-540290         M8x25 Bolt         18           47         9910-1343510         M6x14 Bolt         3           48         9910-1840140         Manifold         1           49         9910-1500040         Right base         1           50         2406-0023         Plug         1           51         9910-1500050         Left base         1           52         9910-110130         Hose barb 1/2"         2           53         9910-130491         Outlet ball valve w/o barb         1           54         9910-1500480         Pump body         1           55         9910-740290         O-ring         3           56         9910-680350         M8x35 Bolt         2           57         9910-750030         Oil reservoir         1	1	9910-770070		
44         9910-390180         O-ring         1           45         9910-850740         Threaded adapter         1           46         9910-540290         M8x25 Bolt         18           47         9910-1343510         M6x14 Bolt         3           48         9910-1840140         Manifold         1           49         9910-1500040         Right base         1           50         2406-0023         Plug         1           51         9910-1500050         Left base         1           52         9910-110130         Hose barb 1/2"         2           53         9910-130491         Outlet ball valve w/o barb         1           54         9910-1500480         Pump body         1           55         9910-740290         O-ring         3           56         9910-680350         M8x35 Bolt         2           57         9910-750030         Oil reservoir         1				
45         9910-850740         Threaded adapter         1           46         9910-540290         M8x25 Bolt         18           47         9910-1343510         M6x14 Bolt         3           48         9910-1840140         Manifold         1           49         9910-1500040         Right base         1           50         2406-0023         Plug         1           51         9910-1500050         Left base         1           52         9910-110130         Hose barb 1/2"         2           53         9910-130491         Outlet ball valve w/o barb         1           54         9910-1500480         Pump body         1           55         9910-740290         O-ring         3           56         9910-680350         M8x35 Bolt         2           57         9910-750030         Oil reservoir         1	-		•	
46         9910-540290         M8x25 Bolt         18           47         9910-1343510         M6x14 Bolt         3           48         9910-1840140         Manifold         1           49         9910-1500040         Right base         1           50         2406-0023         Plug         1           51         9910-1500050         Left base         1           52         9910-110130         Hose barb 1/2"         2           53         9910-130491         Outlet ball valve w/o barb         1           54         9910-1500480         Pump body         1           55         9910-740290         O-ring         3           56         9910-680350         M8x35 Bolt         2           57         9910-750030         Oil reservoir         1	1		•	
47     9910-1343510     M6x14 Bolt     3       48     9910-1840140     Manifold     1       49     9910-1500040     Right base     1       50     2406-0023     Plug     1       51     9910-1500050     Left base     1       52     9910-110130     Hose barb 1/2"     2       53     9910-130491     Outlet ball valve w/o barb     1       54     9910-1500480     Pump body     1       55     9910-740290     O-ring     3       56     9910-680350     M8x35 Bolt     2       57     9910-750030     Oil reservoir     1				
48     9910-1840140     Manifold     1       49     9910-1500040     Right base     1       50     2406-0023     Plug     1       51     9910-1500050     Left base     1       52     9910-110130     Hose barb 1/2"     2       53     9910-130491     Outlet ball valve w/o barb     1       54     9910-1500480     Pump body     1       55     9910-740290     O-ring     3       56     9910-680350     M8x35 Bolt     2       57     9910-750030     Oil reservoir     1	-			
49         9910-1500040         Right base         1           50         2406-0023         Plug         1           51         9910-1500050         Left base         1           52         9910-110130         Hose barb 1/2"         2           53         9910-130491         Outlet ball valve w/o barb         1           54         9910-1500480         Pump body         1           55         9910-740290         O-ring         3           56         9910-680350         M8x35 Bolt         2           57         9910-750030         Oil reservoir         1	1			
50         2406-0023         Plug         1           51         9910-1500050         Left base         1           52         9910-110130         Hose barb 1/2"         2           53         9910-130491         Outlet ball valve w/o barb         1           54         9910-1500480         Pump body         1           55         9910-740290         O-ring         3           56         9910-680350         M8x35 Bolt         2           57         9910-750030         Oil reservoir         1	1			
51         9910-1500050         Left base         1           52         9910-110130         Hose barb 1/2"         2           53         9910-130491         Outlet ball valve w/o barb         1           54         9910-1500480         Pump body         1           55         9910-740290         O-ring         3           56         9910-680350         M8x35 Bolt         2           57         9910-750030         Oil reservoir         1			ŭ	
52         9910-110130         Hose barb 1/2"         2           53         9910-130491         Outlet ball valve w/o barb         1           54         9910-1500480         Pump body         1           55         9910-740290         O-ring         3           56         9910-680350         M8x35 Bolt         2           57         9910-750030         Oil reservoir         1	1		· ·	
53         9910-130491         Outlet ball valve w/o barb         1           54         9910-1500480         Pump body         1           55         9910-740290         O-ring         3           56         9910-680350         M8x35 Bolt         2           57         9910-750030         Oil reservoir         1	1			
54         9910-1500480         Pump body         1           55         9910-740290         O-ring         3           56         9910-680350         M8x35 Bolt         2           57         9910-750030         Oil reservoir         1				
55         9910-740290         O-ring         3           56         9910-680350         M8x35 Bolt         2           57         9910-750030         Oil reservoir         1				
56         9910-680350         M8x35 Bolt         2           57         9910-750030         Oil reservoir         1	1			
57 9910-750030 Oil reservoir 1	-			
58 9910-1800060 Black cap 1	1			
	58	9910-1800060	Black cap	1

REF.	PART NUMBER	DESCRIPTION	QTY. REQID.
59	9910-540530		1
		Threaded adapter	
60	9910-250310	O-ring	2
61	9910-540540	Hose barb nut	1
62	9910-540550	Hose barb 1-1/2"	1
63	9910-1500320	O-ring	2
64	9910-1500170	Bearing	2
65	9910-750040	Gasket	1
66	9910-881710	Washer	3
67	9910-851360	O-ring	1
68	9910-1400290	O-ring	1
69	9910-390210	O-ring	1
70	9910-1400090	Spacer	2
71	9910-1500330	Spacer (0.1 mm)	1
71	9910-1500340	Spacer (0.2 mm)	1
72	9910-130492	Outlet ball valve w/barb	1
73	9910-650560	Dampener o-ring	1
74	9910-1500011	Pump body	1
75	9910-1400280	Manifold	1
76	9910-1800311	Plate	1

Ref. No.	Description	Tightening	g Torque
		In. Lbs.	Nm
1	Bolt	262.5	29.4
11	Bolt	87.5	9.8
12	Bolt	171.4	19.6
25	Bolt	171.4	19.6
26	Bolt	435.5	49.0
27	Bolt	435.5	49.0
29	Bolt	171.4	19.6
43	Plug	171.4	19.6
46/47	Bolt	87.5	9.8
50	Plug	171.4	19.6
56	Bolt	87.5	9.8







9910-KIT2113 Diaphragm Kit Desmopan			
Ref. No. Qty.			
3 28	6 12		

9910-KIT2053 Valve Kit		
Ref. No.	Qty.	
20 22 23	12 12 12	

9910-KIT2349 O-Ring Kit		
Ref. No.	Qty.	
15	3	
20	12	
23	12	
28	12	
32	1	
33	1	
44	1	
55	3	
60 2		
67	1	
68	1	
69	1	

**NOTE**: When ordering parts, give QUANTITY, PART NUMBER, DESCRIPTION, and COMPLETE PUMP MODEL NUMBER. Reference numbers are used ONLY to identify parts in the drawing and are NOT to be used as order numbers.

# Pump Performance for Series D813, D1064, and D1265

#### **U.S Units**

		350 RPM		400 RPM		450 RPM		500 RPM		550 RPM	
υ	PSI	GPM	HP								
ries 113	0	14.7	2.2	17.0	2.5	18.2	2.9	19.7	3.5	21	3.6
ည် ညီ	435	13.5	4.1	15.5	4.6	17.3	5.3	19.0	5.9	19.6	6.3
0,	580	13.4	5.3	15.2	6.0	17.1	6.8	18.3	7.6	19.2	8.1
	725	13.3	6.4	14.9	7.4	16.9	8.4	17.8	9.3	18.7	9.9

### **Metric Units**

		350 RPM		400 RPM		450 RPM		500 RPM		550 RPM	
eries 3813	BAR	L/M	HP								
	0	55.6	2.2	64.3	2.5	68.7	2.9	74.6	3.5	81	3.6
Sel D8	30	51.1	4.1	58.7	4.6	65.5	5.3	71.9	5.9	74.2	6.3
0,	40	50.8	5.3	57.7	6.0	64.8	6.8	69.3	7.6	72.6	8.1
	50	50.4	6.4	56.5	7.4	63.9	8.4	67.5	9.3	70.8	9.9

### **U.S Units**

		350 RPM		400 RPM		450 RPM		500 RPM		550 RPM	
s 4	PSI	GPM	HP	GPM	HP	GPM	HP	GPM	HP	GPM	HP
ries 064	0	18.9	2.8	21.5	3.1	24.2	3.9	25.4	4.4	27.9	5.0
Sel D1	435	18.6	4.4	20.7	5.4	23.5	6.7	25.2	7.1	27.6	7.5
0, _	580	18.1	5.5	18.7	6.2	21.0	7.8	24.8	8.3	27.2	9.1
	725	17.5	8.5	16.3	9.9	18.3	11.1	24.3	12.2	26.7	13.1

#### **Metric Units**

		350 RPM		400 RPM		450 RPM		500 RPM		550 RPM	
s 4	BAR	L/M	HP	L/M	HP	L/M	HP	L/M	HP	L/M	HP
rie 06	0	71.6	2.8	81.5	3.1	91.6	3.9	96.1	4.4	105.6	5.0
Series D1064	30	70.3	4.4	78.4	5.4	89.0	6.7	95.2	7.1	104.3	7.5
<b>0,</b> _	40	68.4	5.5	70.9	6.2	79.6	7.8	93.7	8.3	103.0	9.1
	50	66.2	8.5	61.6	9.9	69.2	11.1	91.9	12.2	101.0	13.1

### **U.S Units**

		350 RPM		400 RPM		450 RPM		500 RPM		550 RPM	
တ ဟ	PSI	GPM	HP								
ries 265	0	23.8	3.8	26.8	4.5	29.7	5.1	31.9	5.5	33.3	5.8
Sel D1)	435	22.4	7.0	25.5	8.0	28.7	9.1	31.4	9.7	32.7	10.2
<b>0</b> , L	580	22.2	9.1	25.3	10.4	28.4	11.8	31.1	12.5	32.6	12.8
	725	22.1	11.2	25.0	12.3	28.2	14.6	30.8	15.5	31.4	15.6

#### **Metric Units**

		350 RPM		400 RPM		450 RPM		500 RPM		550 RPM	
s S	BAR	L/M	HP								
rie 26	0	90.0	3.8	101.5	4.5	112.6	5.1	120.7	5.5	126.1	5.8
Series D1265	30	84.8	7.0	96.7	8.0	108.5	9.1	118.9	9.7	123.9	10.2
<b>0,</b> L	40	84.2	9.1	95.7	10.4	107.5	11.8	117.7	12.5	123.4	12.8
	50	83.7	11.2	94.8	12.3	106.8	14.6	116.4	15.5	118.7	15.6

NOTE: "HP" is electrical horsepower. Consult your gas engine supplier for engine horsepower required.

# **Pump Performance for Series D1516**

U.S. Units

		350 RPM		400 RPM		450 RPM		500 RPM		550 RPM	
s 9	PSI	GPM	HP								
Series D1516	0	27.7	4.5	31.6	5.4	34.9	6.1	36.3	6.7	39.8	7.1
Sel 01	435	26.4	8.2	30.4	9.6	33.9	10.8	35.9	11.5	39.5	12.0
0, _	580	26.2	10.5	30.2	12.3	33.7	13.9	35.8	14.7	39.3	15.3
	725	26.0	12.9	29.9	15.1	33.5	16.9	35.7	17.9	38.4	18.6

### **Metric Units**

		350 RPM		400 RPM		450 RPM		500 RPM		550 RPM	
<b>၈</b> မ	BAR	L/M	HP								
Series D1516	0	104.7	4.5	119.7	5.4	132.0	6.1	137.5	6.7	150.6	7.1
Sel 71	30	100.0	8.2	115.2	9.6	128.3	10.8	135.8	11.5	149.4	12.0
<b>0,</b> _	40	99.1	10.5	114.2	12.3	127.7	13.9	135.6	14.7	148.6	15.3
	50	98.3	12.9	113.2	15.1	126.7	16.9	135.3	17.9	145.3	18.6

NOTE: "HP" is electrical horsepower. Consult your gas engine supplier for engine horsepower required.

# **NOTES**

# NOTES

## Limited Warranty on Hypro/SHURflo Agricultural Pumps & Accessories

Hypro/SHURflo (hereafter, [Hypro]) agricultural products are warranted to be free of defects in material and workmanship under normal use for the time periods listed below, with proof of purchase.

- Pumps: one (1) year from the date of manufacture, or one (1) year of use. This limited warranty will not exceed two (2) years, in any event.
- Accessories: ninety (90) days of use.

This limited warranty will not apply to products that were improperly installed, misapplied, damaged, altered, or incompatible with fluids or components not manufactured by Hypro. All warranty considerations are governed by Hypros written return policy.

Hypros obligation under this limited warranty policy is limited to the repair or replacement of the product. All returns will be tested per Hypros factory criteria. Products found not defective (under the terms of this limited warranty) are subject to charges paid by the returnee for the testing and packaging of tested good non-warranty returns.

No credit or labor allowances will be given for products returned as defective. Warranty replacement will be shipped on a freight allowed basis. Hypro reserves the right to choose the method of transportation.

This limited warranty is in lieu of all other warranties, expressed or implied, and no other person is authorized to give any other warranty or assume obligation or liability on Hypros behalf. Hyproshall not be liable for any labor, damage or other expense, nor shall Hypro be liable for any indirect, incidental or consequential damages of any kind incurred by the reason of the use or sale of any defective product. This limited warranty covers agricultural products distributed within the United States of America. Other world market areas should consult with the actual distributor for any deviation from this document.

#### **Return Procedures**

All products must be flushed of any chemical (ref. OSHA section 1910.1200 (d) (e) (f) (g) (h)) and hazardous chemicals must be labeled/tagged before being shipped\* to Hypro for service or warranty consideration. Hypro reserves the right to request a Material Safety Data Sheet from the returnee for any pump/product it deems necessary. Hypro reserves the right to *disposition as scrap* products returned which contain unknown fluids. Hypro reserves the right to charge the returnee for any and all costs incurred for chemical testing, and proper disposal of components containing unknown fluids. Hypro requests this in order to protect the environment and personnel from the hazards of handling unknown fluids.

Be prepared to give Hypro full details of the problem, including the model number, date of purchase, and from whom you purchased your product. Hypro may request additional information, and may require a sketch to illustrate the problem.

Contact Hypro Service Department at 800-468-3428 to receive a Return Merchandise Authorization number (RMA#). Returns are to be shipped with the RMA number clearly marked on the outside of the package. Hypro shall not be liable for freight damage incurred during shipping. Please package all returns carefully. All products returned for warranty work should be sent shipping charges prepaid to:

HYPRO Attention: Service Department 375 Fifth Avenue NW New Brighton, MN 55112

For technical or application assistance, call the **Hypro Technical/Application number: 800-445-8360**, or send an email to: **technical@hypropumps.com**. To obtain service or warranty assistance, call the **Hypro Service and Warranty number**: **800-468-3428**; or send a fax to the **Hypro Service and Warranty FAX**: **651-766-6618**.

\*Carriers, including U.S.P.S., airlines, UPS, ground freight, etc., require specific identification of any hazardous material being shipped. Failure to do so may result in a substantial fine and/or prison term. Check with your shipping company for specific instructions.



www.hypropumps.com